

ANNUAL REPORT

MISSION STATEMENT

BINGO

ur mission is to ensure that New York State's legalized pari-mutuel operations, charitable gaming activities and Class III Indian Gaming facilities operate with integrity and are in full compliance with New York's statutes, the Board's rules, and the tribal-State Class III Gaming Compacts, respectively.

We safeguard the interest of the public, including the taxpayers and patrons by ensuring that the regulated entities and their employees participating in, or benefiting from legalized gambling operate with probity. We expeditiously respond to all public concerns.

Executive management espouses that personal integrity is paramount for all Board employees who must ensure honest and proper conduct of legalized gambling and other regulated activities. To properly serve the public, all employees must perform their duties in an ethical manner that is above reproach. To meet this goal we advocate teamwork, intra-agency communication, mutual respect, training, and advancement to reach each employee's s potential.

Only through vigilance, competence and dedication can the Board and its employees be successful in performing its statutory responsibilities.



DANIEL D. HOGAN Chairman

MICHAEL J. HOBLOCK, JR. Member

JOHN B. SIMONI

MEMBER

JOHN G. CANSDALE

EXECUTIVE DIRECTOR



JULY 1, 2008

CHAIR MAN'S MESSAG

TO: THE HONOR ABLE DAVID A. PATERSON, GOVERNOR MEMBERS OF THE NEW YORK STATE LEGISLATURE, AND LAURA L. ANGLIN, DIRECTOR OF THE BUDGET

On behalf of the New York State Racing and Wagering Board, I submit to you the Board's 2007 Annual Report as required by Chapter 346 of the Laws of 1973. This report presents statistical information on gaming activities in the Empire State, as well as information on the Board's purview, legislative and rulemaking initiatives, and organizational structure. As in years past, the Simulcast Report, as required by Racing, Pari-Mutuel Wagering and Bredding Law Section 1002.2, is incorporated into the Annual Report.

Along with maintaining and improving its oversight in all aspects of the gaming activities it regulates, the Board also recognizes that the gaming industry represents an important segment of the state's economy. In 2007, with the expansion of account wagering to include the internet and other wagering opportunities, total pari-mutuel handle rose to over \$2.6 billion representing an \$11.3 million increase over 2006. The combined handle for Bingo and Games of Chance in 2007 was over \$350 million with charitable organizations receiving a net profit of over \$57 million.

Under the continued leadership of Governor Paterson in association with the State Legislature, other public officials, and industry leaders, we will continue our efforts to uphold New York's preeminence in gaming regulation.

Daniel D. Hogan Chairman









NEW YORK STATE RACING AND WAGERING BOARD

About the Board 1 Gaming Establishment's Map 2 Governance 3

RACING OPERATIONS AND INVESTIGATIONS 5 LICENSING 6 EQUINE DRUG TESTING PROGRAM 7 INDIAN GAMING 9 - 11 BREEDING AND DEVELOPMENT FUND 12 CHARITABLE GAMING 13 - 17 RULES AND LEGISLATION 18 & 19





CONTENTS

OVERVIEW

RACETRACKS AND OFF-TRACK BETTING HANDLE 20 New York State VS. Out-of-State Handle 21 Off-Track Betting New York State VS. Out-of-State Handle 22 New York Thoroughbred and Harness Tracks Handle 23 New York Thoroughbred Tracks Handle 24 New York Harness Tracks Handle 25 New York Racing Association Handle 26 GROSS Purses Paid at New York Racetracks 27 GROSS Purses - New York State and Nationwide 28 Thoroughbred Tracks - Handle and Attendance 29 & 30 Harness Tracks - Handle and Attendance 31 - 33

OFF-TRACK BETTING CORPORATIONS - HANDLE 35 & 36 NEW YORK TRACKS STATISTICS 37 OFF-TRACK BETTING CORPORATIONS SATISTICS 41

ABOUT THE BOARD



RACING

Each year the Board issues track licenses and/or race dates to each of the state's operating racetracks, both thoroughbred and harness. The Board also issues simulcast licenses to the racetracks and off-track betting corporations to enable simulcasting of New York and out-of-state races.

It is the Board's responsibility to protect the honesty and integrity of all horse races conducted in New York. All racing participants including jockeys, drivers, owners, trainers, grooms, track management, agents concessionaires, veterinarians, exercise riders, and others who work at New York State racetracks must be licensed by the Board each year. The licensing process involves a complete criminal background check, including a review of the applicant's experience, if any, in other states, an assessment of the applicant's character and fitness, and in some cases, a determination of the applicant's competency to perform the duties for which the license is sought. Once issued, a license may be suspended or revoked by the Board for any just cause.

Each race conducted in New York is observed by at least three stewards or presiding judges. The stewards'/judges' viewing stand is located near the finish line of each racetrack and is equipped with several television monitors to permit a viewing of multiple angles of each race. The stewards observe the races to make sure that all conduct is in accordance with rules and regulations.



CHARITABLE GAMING

The primary focus of the charitable gaming unit is to work with licensed organizations to bring them into compliance with state law and Board rules.

By law, the Board is required to review applications for registration and identification numbers for any charitable organization seeking to conduct games of chance or bingo. The Board denies applications for those who are not charitable or who have been excluded by statute, i.e.: political party organizations and labor unions.

Staff reviews quarterly reports from charitable organizations and, on occasion requires an audit to be done to make certain that the proceeds from charitable gaming and bingo are used for charitable purposes.



CLASS III INDIAN GAMING

Board inspectors patrol the Class III gaming facilities at all times to monitor and confirm games are run consistent with the "compact" (i.e.: treaty) between the Indian Nation and the State of New York. The Board's primary role is to protect the patrons by ensuring that the games are conducted properly.

Each compact requires that all individuals involved with Class III gaming must be properly certified as a gaming employee by the Board. The Board's licensing division is responsible for the review and subsequent approval or denial of the applications submitted.

GAMING ESTABLISHMENTS



GOVERNANCE



Daniel D. Hogan

Daniel D. Hogan was appointed Chairman of the New York State Racing and Wagering Board by Governor George Pataki and confirmed by the New York State Senate on June 22, 2006. Concurrently, Mr. Hogan serves as Chairman of the Agriculture and New York State Horse Breeding and Development Fund; Vice-Chairman of the New York State Thoroughbred Breeding and Development fund; Vice Chairman of the Harry M. Zweig Memorial Fund; and Co-Chairman of the New York State Task Force on Retired Racehorses

Chairman Hogan's lengthy background within the public sector include Commissioner of the New York State Office of General Services (OGS) where he was responsible for the management of an office that delivers diverse support services to all state agencies including leasing, design and construction, information technology, procurement services, inter-agency mail services and more.

Chairman Hogan began his 21-year career in public service in 1985 as a Legislative Aide to former State Senator John B. Daly. In 1995, Hogan joined Governor Pataki's administration where he has since served in a variety of positions, including: Director of Public Information at the former Department of Social Services; Executive Deputy Commissioner of the New York State Office for Temporary and Disability Assistance; Senior Policy Advisor and Acting Chief of Staff for Lt. Governor Mary O. Donohue; and Governor Pataki's Director for Special Projects.

Prior to his appointment with OGS in 2004, Chairman Hogan served as the Director of the Governor's Office of Regulatory Reform, where he was responsible for assisting in Governor Pataki's efforts to promote new private sector job creation by streamlining comprehensive business permitting and licensing assistance.

Chairman Hogan, a native of Niagara Falls, graduated from State University College at Buffalo. He currently resides in Slingerlands with his wife, the former Carrie Platt, and their three children.



John B. Simoni

John B. Simoni was appointed as a Board Member of the New York State Racing and Wagering Board by Governor George Pataki and confirmed by the New York State Senate on June 22, 2006. Mr. Simoni is a Korean War Veteran serving in Korea and long time resident, businessman, and former horse owner from Saratoga County. In 1955, he founded and has since served as President of Mohawk Office Products, Inc, a multi-million dollar office furniture and supply retail corporation located in Schenectady, New York. Among John's experiences within the public sector include Chairman of the Saratoga County Industrial Development Agency, Board Member and Chairman of the Capital District Regional Planning Commission, Supervisor for the Town of Charlton and Saratoga County Board, and Board Member of the Adirondack Planning Commission.

Member Simoni's community service extend to his current role as member and past president of the Mohawk Club in Schenectady, and past memberships with the St. Claire' Hospital Foundation Board, Heritage Home for Women, Empire Aero Science Museum, and Albany Airport Advisory Board.

John is also no stranger to the world of horse racing. He got his start working as a groomsman at the Saratoga track in high school and his love for the sport prompted him to own and race his own standardbreds for over twenty years at some of New York's prominent harness tracks including Vernon Downs, Saratoga Raceway, and Yonkers Raceway.







Michael J. Hoblock

Mr. Hoblock has served with distinction as a member of the Board since 1997, serving as Chairman for eight of those years.

Mr. Hoblock has a lengthy background in public service. Starting in 1978, he served three terms in the New York State Assembly, followed by six years as a member of the Colonie Town Board and three years as Albany County Executive. In 1994, Mr. Hoblock was elected to the New York State Senate.

Mr. Hoblock voluntarily served with the United States Marine Corps and is a veteran of the Vietnam War. As a Marine, Mr. Hoblock served as an Infantry Company Commander, Judge Advocate and Military Judge. Later he established a private practice where he practiced law for 25 years.

As co-owner of Standardbreds in the early 1970's, Mr. Hoblock had the opportunity to experience the racing industry firsthand as an active participant. While his horses raced primarily at harness tracks in New York State, Mr. Hoblock gained valuable knowledge that has served him well in his role as Chairman of the Board. In addition, as a legislator, he was instrumental in securing passage of legislation that was beneficial to the charitable gaming industry. From 1979 to 1985, he also served as Vice-Chairman of the Elks Government Relations Committee and assisted with the formation of the NYS Division of CONPOR, the Conference of Private Organizations.



John G. Cansdale Executive Director

John G. Cansdale was appointed Executive Director in 2005. Prior to joining the Racing and Wagering Board Mr. Cansdale served as Director of Industry Development with Empire State Development (ESD), New York State's economic development agency, where he was responsible for identifying and cultivating opportunities for business growth in the Destination Retail and Entertainment industry. Mr. Cansdale developed and negotiated incentive packages to maximize economic development through investment and job growth and successfully negotiated an \$88 million deal with Bass Pro Shops for a signature store on the Buffalo waterfront.

In addition to his duties at ESD Mr. Cansdale served as General Counsel to the Olympic Regional Development Authority (ORDA) in Lake Placid. At ORDA, Mr. Cansdale was responsible for negotiating contracts for sponsorships, concessions, World Cup and other international events held at the ORDA facilities; as well as advising the President and Board of Directors on general business matters of the Authority.

Mr. Cansdale is a graduate of the University of Buffalo and University of Buffalo School of Law. Prior to joining ESD Mr. Cansdale worked in private law practice in Western New York and operated several businesses in Buffalo, NY and Orlando, FL.



RACING OPERATIONS & INVESTIGATIONS

Officiating and Integrity

Each race conducted at a New York thoroughbred racetrack is observed by at least three stewards; one employed by the Racing and Wagering Board, one employed by the racing association and one employed by the Jockey Club. At the harness tracks each race is observed by at least three judges who all serve as employees of the Racing and Wagering Board. The stewards and judges viewing stand is located near the finish line of each racetrack and is equipped with several television monitors to permit the viewing of multiple angles of each race. The stewards observe the races to ensure that all conduct is in accordance with rules and regulations.

There are few racing jurisdictions that have equaled New York's strong stand on integrity in horse racing. Over the past decade, the Board has enabled more capable and qualified people to become stewards and presiding judges and now have a cadre of qualified individuals who have passed newly instituted coursework. Examples of the testing and preparation are:

- All New York State Racing and Wagering Board (NYSRWB) Associate and Presiding Judges and Starters are now licensed by the United States Trotting Association (USTA), before being hired. A test must be passed to obtain each license. USTA rules courses were held.
- All NYSRWB full time Stewards must attend the Louisville Equine Steward Certification Class. They must also attend periodic seminars in order to keep their licenses valid.
- All current Judges are retested periodically on the rules, equipment, medications and procedures and the training tests are updated frequently.
- New officials receive extensive onthe-job training at their new positions before being hired full-time.



Regulatory Activities

During the calendar year 2007, the Board issued **1,321** rulings for violations of racing laws, rules and regulations, at both harness and thoroughbred tracks. The rulings include, but are not limited to, driving and riding infractions, general conduct violations, human and equine drug violations, general business practice violations and several other rule and law violations. The main office of the Racing and Wagering Board issued 497 violations that are not assigned to a specific track.

Summary of Ruling by Track (including fines)				
497				
153				
125				
172				
95				
79				
69				
49				
46				
36				
1,321				



Participants in New York State racing are required to obtain an occupational license. Good character and integrity of all participants are important to the continuity of the sport. Every application is reviewed, updated and carefully processed by the Licensing unit before a license is issued. Also, by statute, fingerprinting is required of each applicant. Where it is believed that an applicant's background and associates may warrant a finding that his/her participation in racing would be inconsistent with the public interest or the best interest of racing generally, a thorough investigation is conducted before unfavorable action is taken in the form of a denial, suspension or revocation of his/her license. The chart below reflects the total number of licenses issued to participate in racing in 2006 and 2007, including multi-year licenses that were active during the year. Individuals that hold licenses for more than one occupation (i.e. owner/trainer or trainer/driver) are counted twice, once in each category.

In 2007, 571 horsemen received a National Racing Compact (NRC) License.



	2006				2007	
	Harness	Thoroughbred	Total	Harness	Thoroughbred	Total
Authorized Agent	0	115	115	0	140	140
Apprentice Jockey	0	37	37	0	23	23
Amateur Jockey	0	2	2	0	2	2
Assistant Trainer	0	517	517	0	496	496
Cleaning Service	145	345	490	207	343	550
Driver	853	0	853	859	0	859
Exercise Rider	0	1,124	1,124	0	1,098	1,098
Farrier	41	78	119	54	82	136
Food Service	496	527	1,023	650	471	1,121
Groom	1,783	2,805	4,588	2,192	2,653	4,845
Gap Attendant	0	12	12	0	8	8
General Services	1,269	2,278	4,047	1,683	2,406	4,089
Jockey	0	281	281	0	271	271
Jockey Agent	0	87	87	0	85	85
Matinee Driver	3	0	3	4	0	4
Mutuel Clerk	465	1,843	2,308	494	1,727	2,221
Race Official	4	77	81	7	90	97
Original Owner	1,021	1,654	2,675	1,376	1,487	2,863
Renewal Owner	4,646	5,300	9,946	5,027	5,522	10,549
Provisional Driver	172	0	172	169	0	169
Private Trainer	25	2	27	24	4	28
Qualifier Driver	82	0	82	87	0	87
Security/Peace Officer	275	278	553	373/221	166/406	1,166
Stable Employee	0	1,711	1,711	2	1,564	1,566
Trainer	1,981	744	2,725	2,093	683	2,776
Track Mgt.	173	85	258	195	85	280
Veterinarian	47	79	126	48	107	155
Vet Tech	1	5	6	2	4	6
Vendor - Transporter	4	7	11	3	7	10
	13,588	20,245	33,833	15,770	19,935	35,705

EQUINE DRUG TESTING

The Equine Drug Testing Program (EDTP) for all thoroughbred and harness racing in New York State is performed by the New York State College of Veterinary Medicine at Cornell University in Ithaca, New York, under contract with the New York State Racing and Wagering Board. The Equine Drug Testing Program (EDTP) at Cornell University continues to be one of the leading equine drug-testing programs in the world.

Equine drug testing is mandated by Chapter 47–A of the Consolidated Laws of the State of New York, The Racing, Pari–Mutuel Wagering and Breeding Law in Section 902 (*See next page*).


In the year 2007, 67,726 total samples of both urine and blood were collected and sent for testing at Cornell University. The director of the EDTP is Dr. George A. Maylin (pictured on next page) who began his career as a veterinarian in 1965. Dr. Maylin has held several distinguished positions throughout his career including Director of Cornell Research and Reference Center, Director of Equine Drug Testing and Research Program and Division Chief of Toxicology Diagnostic Laboratory at New York State College of Veterinary Medicine, among others. Dr. Maylin is also responsible for the publication of numerous documents, studies and reports in the fields of pharmacology, toxicology, exercise physiology, chemistry and immunochemistry. From the gathering of the original blood and urine samples that are collected in the presence of the owner, trainer or representative, throughout transport and subsequent testing, the chain of custody is stricktly maintained. This is necessary as blood and urine samples may be evidence in future litigation. All sample containers are identified and sealed against tampering upon collection. All samples are identified with unique numbers and the EDTP personnel do not know the identity of the horse involved.




Under Board procedures, when the EDTP detects and confirms the presence of a prohibited substance, the laboratory immediately informs the Board's Director of Racing Operations and its Chief Counsel. Immediately thereafter, the Director of Racing Operations informs the steward or presiding judge at the racetrack where the horse's sample other originated, along with Board personnel. appropriate Investigation into the matter is begun after the horse and its' trainer are identified by the steward or presiding judge.

The sample identifying numbers are matched by the steward or presiding judge to his previously locked documentation of collected samples. After identification, investigation into circumstances. including the interviews with all involved parties begins. The trainer is afforded the option of having a "split" sample of the original tested at an approved laboratory of his/her choice at his/her expense. After the investigation is completed and all other information is gathered and studied, the licensee if necessary, is assessed a penalty from the State steward or presiding judge. Should the licensee not agree with the penalty given, there is an appeals process that affords the licensee a full hearing

before a board-appointed hearing officer. Upon receipt of the hearing officer's completed report, the three member Board renders a decision. A listing of the most commonly used medicines in the equine racing world is contained within the Board's rules. Also contained are the number of hours "out" (before race day) that these listed drugs may be administered. The only allowable medication on race day is furosemide and is only permitted to be given to horses properly enrolled in a furosemide medication program as prescribed.



EQUINE DRUG TESTING



Section 902 Equine drug testing and expenses

1. In order to assure the public's confidence and continue the high degree of integrity in racing at the pari-mutuel betting tracks, equine drug testing at race meetings shall be conducted by a land grant university within this state with a regents approved veterinary college facility. The state racing and wagering board shall promulgate any rules and regulations necessary to implement the provisions of this section, including administrative penalties of loss of purse money, fines, or denial, suspension, or revocation of a license for racing drugged horses.

2. Notwithstanding any inconsistent provision of law, on and after April first, nineteen hundred eighty-six, all costs and expenses of the state racing and wagering board for equine drug testing and research shall be paid from an appropriation from the state treasury, on the certification of the chairman of the state racing and wagering board, upon the audit and warrant of the comptroller and pursuant to a plan developed by the state racing and wagering board as approved by the director of the budget.

Post Race Positives by Track					
	2006	2007			
Aqueduct	5	4			
Belmont Park	2	4			
Finger Lakes	1	6			
Saratoga Race Course	0	3			
Batavia Downs	8	1			
Buffalo Raceway	7	1			
Monticello Raceway	14	27			
Saratoga Harness	3	3			
Tioga Downs	0	1			
Vernon Downs	0	3			
Yonkers Raceway	1	8			
NYSRWB	2	0			

Summary Drug Report 2007

Drug	Positives
atropine	14
benzoylecgonine	1
buprenorphine	1
clenbuterol	2
cocaine	1
rhEPO/darbepoietin	1
ecgonine methyl ester	1
flunixin	9
fluphenazine	3
furosemide	7
2-(1-hydroxyethyl) promazine sulfoxide	10
3-hydroxylidocaine	1
hydroxytripelennamine	2
ipratropium	1
Isoxsuprine	1
lidocaine	1
meclofenamic acid	1
naproxen	2
norpseudoephedrine	1
phenylbutazone	1
torsemide	1
trichlormethiazide	1
tripelennamine	1
verapamil	1

8

INDIAN GAMING





Indian Gaming Regulation

The Indian Gaming Regulation Act (IGRA) contains a regulatory scheme designed to provide different levels of jurisdiction depending upon the type of gambling that is to occur on Indian lands. The IGRA divides gambling into three types and establishes а regulatory scheme for each. Class I gaming is described as "social games played solely for prizes of minimal value or traditional forms of Indian gaming engaged in as part of, or in connection with, tribal ceremonies or celebrations." Class I gaming is under the exclusive jurisdiction of Indian tribes, and is

not subject to the provisions of the IGRA. Class II gaming is defined as "the game of chance commonly known as bingo including (if played at the same location) pull-tabs, lotto, punch boards, tip jars, instant bingo and other games similar to bingo." Class II gaming is under tribal jurisdiction, subject to the provisions of the IGRA and oversight by the National Indian Gaming Commission. States are not permitted to regulate any Class II gaming activity. Under the IGRA, Class III gaming may only be conducted pursuant to the terms of a compact between a tribe and the state in which its lands are located. Class III gaming is defined as all other types of gambling, including banked card games (e.g., baccarat and blackjack), slot machines, pari-mutuel wagering and jai alai.

Gaming Inspectors

The Board maintains a constant, twentyfour hour presence within each gaming facility. Board gaming inspectors are experienced, professional investigators, specially trained to monitor casino gaming activities with the respective Nation or Tribal gaming inspectors, security officers and surveillance departments. Board gaming inspectors conduct compliance examinations on a regular basis to ensure that gaming operations such as dealing procedures, internal accounting controls and other safeguards strictly conform to the applicable provisions of their respective compacts.

Casino patrons regularly seek state gaming inspectors to clarify the rules of the games and for recourse after filing complaints with casino managers and Nation or Tribal gaming regulators. Board gaming inspectors conduct investigations, interviews, review surveillance videotapes, and prepare detailed narrative reports as part of their normal duties.



New York Compacts

Class III compacts exist between the State and the Oneida Indian Nation of New York, Saint Regis Mohawk Tribe and Seneca Nation of Indians. On April 16, 1993, Governor Mario M. Cuomo signed the Oneida Indian Nation of New York's Compact on behalf of the State of New York. The Compact was subsequently approved by the Department of the Interior, on June 4, 1993. The Oneidas opened their Turning Stone Casino Resort on June 20, 1993. Governor Cuomo signed the Saint Regis Mohawk Tribe's Compact on June 9, 1993. The Compact was subsequently approved by Interior on December 4, 1993. The Mohawks opened their Akwesasne Mohawk Casino on April 10, 1999. Finally, Governor George E. Pataki signed the Seneca Nation of Indians' Compact on August 18, 2002. Approval was received from Interior on October 25, 2002. The Senecas opened their Seneca Niagara Casino on December 31, 2002, the Seneca Alleghany Casino on May 1, 2004, and the Seneca Buffalo Creek Casino on July 3, 2007. Contained in each compact are standards and specifications for each game authorized for conduct at an Indian casino, the rules and internal controls governing the operation of the gaming facility, procedures for certification and/or registration of gaming employees and companies transacting business with the casino, and a system for mediating disputes.

INDIAN GAMING

Licensing

The Board's Licensing Division is responsible for the review and subsequent approval or denial of the applications submitted by all persons involved with Class III gaming in the State. Under the Oneida and Mohawk compacts, no person may commence or continue employment as a gaming employee unless he or she is the holder of a valid gaming employee certification and license issued by the Board and the Nation or Tribal gaming commission, respectively, or, in the case of the Seneca compact, the employee has been issued a finding of suitability by the Board and a license by Seneca Gaming issued the The "gaming Authority. term employee" is broad, meaning any person employed in the operation or management of Class III gaming, whether employed by the Nation or Tribe or by any enterprise providing on-site services to the Nation or Tribe within a Class III gaming facility and any other person whose employment duties require or authorize access to restricted areas of the gaming facilities not otherwise opened to the public. The level of scrutiny to which employee applicants are subject depends upon the nature of their responsibilities at the casino, their degree of access, and their ability to influence gambling activities on the gaming floor.

At a minimum, each applicant for a gaming employee certification or suitability must submit a completed license application, state and federal fingerprint cards and. when warranted, Royal Canadian Mounted Police fingerprint cards. Provided that the application is complete and all required documentation has been submitted, the Board forwards a copy of the application to the New York Police who conduct State а background investigation of the applicant. The Board also forwards the fingerprint cards to the Division of Criminal Justice Services, the Federal Bureau of Investigation and, when warranted, the Roval Canadian Mounted Police for a fingerprintbased search of their files.

The State Police report the results of their investigation to the Board. The Board reviews the fingerprint returns and each background investigation report and evaluates each applicant using compact-enumerated criteria to determine eligibility for certification or suitability, as appropriate.

Class III, or casino-style gaming on Native American lands, came to New York State as a result of the passage by the United States Congress of the Indian Gaming Regulatory Act (IGRA) of 1988, 25 U.S.C. §2701 et seq

Pursuant to each compact, enterprises or individuals wishing to conduct gaming-related business with a Class III gaming facility must hold a Boardissued gaming service registration or be found suitable by the Board prior to providing gaming services, gaming supplies or gaming equipment to the casinos. As with "gaming employee," the term "enterprise" and the scope of business conducted that requires registration is auite broad. "Enterprise" means any individual, trust, corporation, partnership, or other legal entity of any kind; provided, however, that with respect to a corporation, the term "enterprise" shall include each other corporation or other legal entity that directly or indirectly controls a majority of the voting interests in such corporation. Furthermore, with respect to any trust, or other form of unincorporated business organization, the term "enterprise" also includes each corporation or other legal entity that controls a majority of the "gaming services". "Gaming services" is defined

as those services provided to the Nation or Tribal gaming operation in connection with the operation of Class III gaming, including maintenance or security services for the Class III gaming facility, gaming schools or activities. promotional training services, printing or manufacture of betting tickets, and manufacture, distribution, maintenance, testing or repair of gaming equipment. "Gaming supplies" means those goods or supplies, which are specially designed for use in the operation of a Class III game or activity. "Gaming equipment" means any machine, device or equipment that is specially designed or manufactured for use in the operation of a Class III game or activity.



INDIAN GAMING

Regulatory Costs

Federal law permits, and each compact dictates, that all of the State's regulatory expenses for both personnel and equipment be either paid for directly, or be reimbursed, by the regulated Indian Nation or Tribe.





Activity The following charts illustrate the Licensing Department activity related to applications received from the five Indian Casinos operating in New York State:

2007	ONEIDA NATION	MOHAWK TRIBE	SENECA ALLEGANY	SENECA NIAGARA	SENECA BUFFALO
Temporary Certifications Issued	819	166	274	491	13
Annual Certifications Issued	382	136	231	680	4
Temporary Certifications Denied	16	4	10	11	0
Annual Certifications Denied	0	0	0	0	0
Certifications Suspended or Revoked	0	0	0	0	0

LIFETIME	ONEIDA NATION	MOHAWK TRIBE	SENECA ALLEGANY	SENECA NIAGARA	SENECA BUFFALO
Temporary Certifications Issued	14,012	1,789	2,084	6,469	13
Annual Certifications Issued	6,033	1,103	866	2,517	4
Temporary Certifications Denied	323	109	75	423	0
Annual Certifications Denied	6	10	0	3	0
Certifications Suspended or Revoked	0	3	0	0	0

BREEDING AND DEVELOPMENT

The Agricultural and New York State Horse Breeding and Development Fund

The Agricultural and New York State Horse Breeding Development Fund was established by the LaVerne Law in 1965. The law empowered the Fund to promote the breeding of harness horses and the conduct of equine research in the state.

In order to carry out its legislative mission the Fund receives money from the mutual handle at the licensed tracks across the state and uses this money to provide purse money for the New York Sire Stakes in these major areas:

Sire Stakes Races At The Pari-Mutuel Tracks

The most talented New York-bred 2 and 3 year olds vie for enhanced purses at the state's pari-mutuel tracks. The top performers meet for the \$150,000 finals on the "Night of Champions" normally held at Yonkers Raceway (See Next Page)

State Fair Racing

Provides an opportunity for 3 year olds to race at Goshen Historic Track over the July 4th weekend and both 2 and 3 year olds to race at an exciting three-day meet historically held at the New York State Fairgrounds in Syracuse. The "State Fair Series", formally "The Syracuse Mile", pari-mutuel meet is now held at the newly opened Tioga Downs and features 2-year-old and 3-year-old races for the top New York-bred trotters and pacers.

Late Closer Events For Sire Stakes

A program designed for late-blooming 2 and 3 year olds, with multiple legs leading to a lucrative final for the leading point earners in the series.

County Fair Racing

The best "earn as you learn" program in Sire Stakes racing. Non-pari-mutuel racing at more than 20 agricultural fairs throughout New York State. Championship races at each age and gait top off a summer of local fairs throughout the state.

Additional Objectives

In addition to the above, the Fund provides assistance to county agricultural societies to maintain and repair racing facilities. The Fund also contributes to both the 4-H program and the Dr. Harry M. Zweig Fund for Equine Research at Cornell University.



New York State Thoroughbred Breeding and Development Fund

Mission Statement:

To promote and encourage the breeding, raising and racing of quality thoroughbred horses in New York for the purpose of protecting and preserving New York's green belt sector and rich agricultural heritage.

The New York State Thoroughbred Breeding and Development Fund encourages the breeding and maintenance of thoroughbred horses in New York by distributing financial incentives to breeders and owners whose horses compete successfully in New York-based races. The Fund was created in 1973 by an act of the state legislature and has since returned nearly \$330 million back into the industry. By statute, a percentage of wagering handle from the New York Racing Association (NYRA), Finger Lakes Racing Association (FLRA), and all six of the statewide Off-Track Betting Corporations is paid to the Fund. Also, the Fund receives a percentage of handle on in-state thoroughbred races made at harness tracks. Additionally, the Fund receives a percentage of breakage revenue from the Off-Track Betting Corporations. The percentage differs depending on the revenue source. In 2007, the Fund received nearly \$15 million from all these sources with NYRA and New York City Off-Track Betting accounting for most of the revenue. By law, 2% of the total revenue goes to the Zweig Fund at Cornell University for equine research. Lastly, the Breeding Fund, pursuant to a contract with Delaware North (parent company of FLRA), receives a percentage of the gross win on video gaming machines at Finger Lakes. The Fund is entitled to 1.247% of the gross win. The same contract exists between the Breeding Fund and NYRA - but construction of the video gaming program remains unfinished. According to widely accepted gaming industry analysts, the Breeding Fund can expect to receive approximately \$7M annually from its NYRA video gaming contract.

CHARITABLE GAMING



Local Law Option

Bingo and games of chance licenses be issued only by can the municipality where a charitable organization is located. Before doing so, the municipality must adopt a local law or ordinance authorizing licensed games of chance or bingo within the geographic boundaries of the municipality.

If a municipality wants to adopt a bingo or games of chance local law or ordinance, it must be approved by a majority of voters in a referendum. Such a referendum can be conducted during a general election, or at a special election set by the governing body of the municipality.

There is one exception to the referendum process described above. In the case of villages located within towns that already have a games of chance local law or ordinance, the village may agree to subject itself to the town's games of chance local law or ordinance through a permissive referendum. Under a permissive referendum, the village trustees adopt a resolution authorizing the town to issue games of chance licenses in the village. If no one objects to a village resolution within 30 days after passage, the resolution becomes final. However, village residents may request a referendum by presenting a petition with the number of voters' signatures comprising 20 percent of the registered voters. The fate of the resolution will then depend upon the approval or disapproval of the village electors.

Compliance

Compliance with state law and rules and regulations is a major focus of the Board's regulatory function. The Board conducts routine and random inspections of charitable gaming facilities. When rule violations are found, a compliance conference is held as a means to resolve violations and other problems that may hinder the organization's efforts to properly conduct gaming. The compliance conference is a meeting held between members of the Board's staff and representatives of the licensed charitable organization. This is an informal meeting during which both parties seek to reach a mutually agreed upon arrangement so the organization can continue its charitable gaming activities while ensuring that the operations are in compliance.

In 2007, Board staff conducted 28 compliance conferences with representatives from various licensed charitable organizations. Thousands of dollars in charitable funds were voluntarily redirected into charitable gaming bank accounts as a direct result of these compliance meetings Board staff held with members in licensed charge of authorized organizations statewide. Likewise. \$39,000 was paid to the Board in 5% additional license fees based upon unreported bell jar ticket sales.

Public Outreach

Public Outreach is an integral part of the Board's operations as it works to promote compliance with the Rules and Regulations. The Board educates charitable groups on how to properly manage their gaming by attending numerous statewide conferences held by groups including the American Legion, VFW, Fraternal Order of Eagles and the Loyal Order of Moose and hosting several countywide seminars such as the New York State Town Conference Clerk's Association (NYSTCA), the New York Conference of Mayors (NYCOM) and several local government conferences and meetings.

Registration and Identification

With a local law in place, certain non-profit organizations are eligible to apply for a games of chance and/or bingo registration and identification number (ID Number). This number is issued by the Board and signifies that an organization has met the statutory requirements qualify as an authorized to organization. Once an ID number is issued, the number remains with that organization as long as it conducts charitable gaming activities at least once a year. ID numbers are free of charge and allow the organizations to obtain the respective license from the municipal clerk so they may raise money from bell jars (pull tabs), raffles, Las Vegas nights or bingo.

In 2007, the Board issued 145 games of chance ID numbers and 35 bingo ID numbers. To date the Board has issued 8,766 games of chance and 8,852 bingo ID numbers, although many of these organizations may no longer actively conduct charitable gaming.

Licensing

All licenses are issued by the clerks at the local level. Depending upon the situation it could be the town clerk, city clerk or village clerk, depending upon the local law in that municipality. County clerks do not issue charitable gaming licenses.

License Fees:

Bingo: \$18.75 per occasion. Las Vegas night: \$25.00 per occasion. Bell Jar tickets: \$25.00 for calendar year.

Raffles: No license fee is charged for raffles that profit less than \$30,000 in a calendar year. In rare instances when an organization will profit more than \$30,000 in a calendar year then a license fee of \$25.00 for the calendar year is charged.

CHARITABLE GAMING

In 2007, the municipal clerks reported issuing the following number of licenses:

Licenses issued by municipal clerks				
Bingo	872			
Bell Jar	1,581			
Las Vegas Night	574			
Raffles	350			
Total	3,377			

All municipal clerks retain 40% of the license fee they collect and remit the remaining 60% to the State Comptroller. In 2007, the following license fees were reported as collected by the municipal clerks:

License Fee munici	es collec pal clerk	-
Bingo	\$	836,641
Bell Jar		40,803
Las Vegas Night		38,240
Raffles		2,538
Total	\$	953,924

Organizations are required to remit an additional license fee to the clerk or the Board when submitting the appropriate financial reporting form

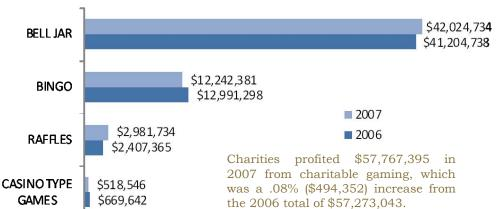
In 2007, the following additional license fees were reported as collected by the municipal clerks and the Board:

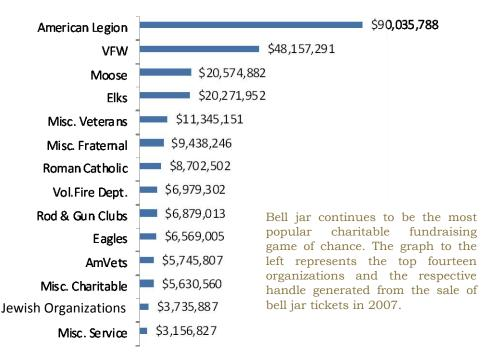
Additional License Fees collected by municipal clerks or the Board					
Bingo (clerk)	\$	460,171			
Bell Jar (the Board)		2,221,966			
Las Vegas Night (clerk)		23,933			
Raffles (clerk)		15,185			
Total	\$	2,721,255			



Charitable Gaming Handle \$263,524,906 **BELL JAR** \$260.874.233 2007 \$79,223,654 BINGO \$85.713.865 2006 RAFFLES \$6,744,641 \$5,588,228 Total charitable gaming handle in 2007 was \$350,401,749 which represents a CASINO .07% (\$2,747,605) decrease from the \$908.548 TYPE... 2006 total of \$353,149,354 \$973,028

Profit to Charities





CHARITABLE GAMING

Bell Jar Compliance and Enforcement


The Racing and Wagering Board is responsible for all licensing and enforcement activities related to the manufacture, distribution and sale of bell jar tickets to licensed authorized organizations in the state. A primary function of the Board is to curtail the trafficking of illegal bell jar tickets into the state and eliminate those illegal activities that siphon revenues away from their intended charitable purposes.

All bell jar tickets must be approved by the Board before they can be sold to charities in New York. In 2007, 6,840 types of bell jar tickets were approved for sale into New York State. To date, the Board has received 79,758 tickets for review and has approved 73,030 tickets.

The Board conducts statewide investigations jointly with the New York State Police, New York State Liquor Authority, and the Attorney General's Office, as well as federal, state and local law enforcement agencies. In 2007, Board investigations led to the arrest and criminal convictions of 5 individuals.

Bell Jar Activity Calendar Year 2007

Number of Licensed Organizations1,581
License Fees Remitted to Clerks\$ 40,803
Number of Bell Jar Deals Sold154,895
Gross Ticket Sales\$ 263,524,906
Prizes Awarded\$ 191,024,251
5% Additional Fees \$ 2,221,966
Net Profit to Organizations\$ 42,024,734



Raffles

Raffles, depending on the threshold of the net proceeds derived there from, must be licensed by the municipality in which an authorized organization is domiciled; licensed via a series of statements; verified or operated pursuant to the provisions of Section 190-a of the General Municipal Law. For a detailed explanation of each of the three raffle categories and instructions for conducting these charitable fund raisers, please review the Guidelines To Running Raffles on the Special Features section of the Board's website:

http://www.racing.state.ny.us/

In 2007, a total of \$9,641,917 was wagered on raffles resulting in net profits of \$2,998,626 for charitable causes. (See chart on page 14).

Casino-Type Games of Chance

Casino-type games of change, also known as Las Vegas nights, include games like roulette, craps, blackjack, money wheels, bang, and other games played at carnivals and festivals.

In 2007, a total of \$908,548 was wagered at 574 licensed Las Vegas Night occasions. This activity raised \$518,546 for charitable purposes. (see chart on page 14)

Bingo

In 2007, \$5,299,338 million bingo players attended 15,659,611 licensed bingo occasions wagered \$79,223,654 and generated net profits of \$12,242,381 for charity. (see chart on page 14)

Games of Chance and Bingo Manufacturers and Supplies

The Board has many responsibilities with regards to licensing games of chance and bingo manufacturers and suppliers. In 2007, the Board issued 64 licenses for games of chance manufacturers and suppliers and 51 licenses to bingo manufacturers and suppliers.

Total sales by games of chance manufacturers and suppliers equaled \$11,374,041.

Total sales by bingo manufacturers and suppliers equaled \$6,793,665.

Total fees collected by the Board from licensed bingo and games of chance manufacturers and suppliers equaled \$248,076.

The statistics reported on pages17–21 are compiled from reports filed by municipal clerks. There are 1,107 municipalities required to report charitable gaming activities from which, 1,063 filed and 44 did not file.

CHARITABLE GAMING BELL JAR HANDLE & DEALS SOLD BY COUNTY

Chautauqua 16,491 \$25,682,945.00 18,595 \$26,720,439.00 Oneida 7,469 \$18,823,104.35 7,231 \$18,411,900.01 Monroe 14,483 \$16,638,119.09 14,120 \$15,902,180.55 Erie 11,184 \$16,260,428.97 6,794 \$15,530,361.30 Jefferson 5,708 \$11,440,438.50 8,178 \$12,142,572.75 Cataraugus 8,507 \$11,286,083.25 9,489 \$11,959,041.35 St. Lawrence 4,296 \$10,312,767.25 4,172 \$10,482,265.25 Allegany 3,842 \$9,105,399.50 3,759 \$9,218,013.00 Wayne 3,526 \$7,677,424.25 3,176 \$7,170,661.05 Rensselaer 3,648 \$7,216,527.75 2,954 \$7,545,523.25 Onondaga 5,607 \$5,441,746.25 4,136 \$5,483,818.75 Orleans 2,426 \$5,401,257.25 2,319 \$5,150,919.75 Saratoga 1,964 \$5,283,832.50 1,945 \$5,392,234.75 Broome		2007		20	06
Oneida 7,469 \$18,823,104.35 7,231 \$18,411,900.01 Monroe 14,483 \$16,638,119.09 14,120 \$15,902,180.55 Erie 11,184 \$16,260,428.97 6,794 \$15,530.361.30 Jefferson 5,708 \$11,840,467.50 5,233 \$11,467,458.45 Steuben 8,495 \$11,410,438.50 8,178 \$12,142,572.75 Cattaraugus 8,507 \$11,286,083.25 9,489 \$11,959,041.35 St. Lawrence 4,296 \$10,312,767.25 4,172 \$10,482,265.25 Allegany 3,842 \$9,105,399,50 3,759 \$9,218,013.00 Wayne 3,526 \$7,677,424.25 3,176 \$7,170,661.05 Rensselaer 3,648 \$7,521,6527.75 2,954 \$7,545,523.25 Onondaga 5,607 \$5,441,746.25 4,136 \$5,483,818.75 Orleans 2,426 \$5,401,257.25 2,319 \$5,150,919.75 Saratoga 1,964 \$5,283,832.50 1,945 \$5,392,234.75 Broome	COUNTY		HANDLE		HANDLE
Monroe14,483\$16,638,119.0914,120\$15,902,180.55Erie11,184\$16,260,428.976,794\$15,530,361.30Jefferson5,708\$11,840,467.505,233\$11,467,458.45Steuben8,495\$11,410,438.508,178\$12,142,572.75Cattaraugus8,507\$11,286,083.259,489\$11,959,041.35St. Lawrence4,296\$10,312,767.254,172\$10,482,265.25Allegany3,842\$9,105,399.503,759\$9,218,013.00Wayne3,526\$7,677,424.253,176\$7,170,661.05Rensselaer3,648\$7,541,953.253,546\$7,777,586.23Albany3,061\$7,216,527.752,954\$7,545,523.25Onondaga5,607\$5,441,746.254,136\$5,483,818.75Orleans2,426\$5,401,257.252,319\$5,150,919.75Saratoga1,964\$5,283,832.501,945\$5,392,234.75Broome2,514\$5,199,833.002,156\$4,456,41,26.75Herkimer1,633\$4,906,638.251,817\$4,927,791.00Suffolk3,149\$4,825,584.914,807\$3,770,257.95Niagara2,301\$4,639,920.502,444\$4,961,790.79Ontario2,488\$4,326,244.252,503\$4,416,255.00Orange7,810\$3,391,2824.751,624\$4,006,34.25Oswego3,507\$3,3890,373.502,963\$4,100,817.75Franklin1,976\$3,327,740.002,012<	Chautauqua	16,491	\$25,682,945.00	18,595	\$26,720,439.00
Erie11,184\$16,260,428.976,794\$15,530,361.30Jefferson5,708\$11,840,467.505,233\$11,467,458.45Steuben8,495\$11,410,438.508,178\$12,142,572.75Cattaraugus8,507\$11,286,083.259,489\$11,959,041.35St. Lawrence4,296\$10,312,767.254,172\$10,482,265.25Allegany3,842\$9,105,399.503,759\$9,218,013.00Wayne3,526\$7,677,424.253,176\$7,77,586.23Albany3,061\$7,216,527.752,954\$7,545,523.25Onondaga5,607\$5,441,746.254,136\$5,483,818.75Orleans2,426\$5,401,257.252,319\$5,150,919.75Saratoga1,964\$5,283,832.501,945\$5,392,234.75Broome2,514\$5,199,833.002,156\$4,564,126.75Herkimer1,633\$4,906,638.251,817\$4,927,791.00Suffolk3,149\$4,825,584.914,807\$3,770,257.95Niagara2,301\$4,639,920.502,444\$4,961,790.79Ontario2,488\$4,326,244.252,503\$4,416,255.00Orage7,810\$3,912,824.751,624\$4,046,034.25Oswego3,507\$3,890,373.502,963\$4,100,817.75Franklin1,976\$3,587,108.501,806\$3,708,048.55Clinton1,388\$3,364,345.251,508\$4,047,046.75Chemung1,974\$3,327,740.002,012\$3,405,1	Oneida	7,469	\$18,823,104.35	7,231	\$18,411,900.01
Jefferson5,708\$11,840,467.505,233\$11,467,458.45Steuben8,495\$11,410,438.508,178\$12,142,572.75Cattaraugus8,507\$11,286,083.259,489\$11,959,041.35St. Lawrence4,296\$10,312,767.254,172\$10,482,265.25Allegany3,842\$9,105,399.503,759\$9,218,013.00Wayne3,526\$7,677,424.253,176\$7,170,661.05Rensselaer3,648\$7,541,953.253,546\$7,777,586.23Albany3,061\$7,216,527.752,954\$7,545,523.25Onondaga5,607\$5,441,746.254,136\$5,483,818.75Orleans2,426\$5,401,257.252,319\$5,150,919.75Saratoga1,964\$5,283,832.501,945\$5,392,234.75Broome2,514\$5,199,833.002,156\$4,454,126.75Herkimer1,633\$4,906,638.251,817\$4,927,791.00Suffolk3,149\$4,825,584.914,807\$3,770,257.95Niagara2,301\$4,639,920.502,444\$4,961,790.79Ontario2,488\$4,326,244.252,503\$4,416,255.00Orange7,810\$3,391,2824.751,624\$4,046,034.25Oswego3,507\$3,890,373.502,963\$4,100,817.75Franklin1,976\$3,587,108.501,806\$3,708,048.55Clinton1,388\$3,364,345.251,508\$4,047,046.75Fulton1,193\$3,228,985.501,182\$3,	Monroe	14,483	\$16,638,119.09	14,120	\$15,902,180.55
Steuben8,495\$11,410,438.508,178\$12,142,572.75Cattaraugus8,507\$11,286,083.259,489\$11,959,041.35St. Lawrence4,296\$10,312,767.254,172\$10,482,265.25Allegany3,842\$9,105,399.503,759\$9,218,013.00Wayne3,526\$7,677,424.253,176\$7,170,661.05Rensselaer3,648\$7,541,953.253,546\$7,777,586.23Albany3,061\$7,216,527.752,954\$7,545,523.25Onondaga5,607\$5,441,746.254,136\$5,483,818.75Orleans2,426\$5,401,257.252,319\$5,150,919.75Saratoga1,964\$5,283,832.501,945\$5,392,234.75Broome2,514\$5,199,833.002,156\$4,664,126.75Herkimer1,633\$4,906,638.251,817\$4,927,791.00Suffolk3,149\$4,825,584.914,807\$3,770,257.95Niagara2,301\$4,639,920.502,444\$4,961,790.79Ontario2,488\$4,326,244.252,503\$4,416,255.00Orange7,810\$3,391,824.751,624\$4,046,034.25Oswego3,507\$3,3890,373.502,963\$4,100,817.75Franklin1.976\$3,377,740.002,012\$3,405,159.25Fulton1,193\$3,228,985.501,182\$3,289,332.50Vates1,847\$3,097,025.001,987\$3,319,902.75Lewis1,772\$2,932,916.001,846\$3,020,672.	Erie	11,184	\$16,260,428.97	6,794	\$15,530,361.30
Cattaraugus8,507\$11,286,083.259,489\$11,959,041.35St. Lawrence4,296\$10,312,767.254,172\$10,482,265.25Allegany3,842\$9,105,399.503,759\$9,218,013.00Wayne3,526\$7,677,424.253,176\$7,170,661.05Rensselaer3,648\$7,541,953.253,546\$7,777,586.23Albany3,061\$7,216,527.752,954\$7,545,523.25Onondaga5,607\$5,441,746.254,136\$5,483,818.75Orleans2,426\$5,401,257.252,319\$5,150,919.75Saratoga1,964\$5,283,832.501,945\$5,392,234.75Broome2,514\$5,199,833.002,156\$4,564,126.75Herkimer1,633\$4,906,638.251,817\$4,927,791.00Suffolk3,149\$4,825,584.914,807\$3,770,257.95Niagara2,301\$4,639,920.502,444\$4,961,790.79Ontario2,488\$4,326,244.252,503\$4,416,255.00Orange7,810\$3,912,824.751,624\$4,046,034.25Oswego3,507\$3,890,373.502,963\$4,100,817.75Franklin1,976\$3,327,740.002,012\$3,405,159.25Futon1,193\$3,228,985.501,182\$3,289,332.50Yates1,847\$3,097,025.001,987\$3,319,902.75Lewis1,772\$2,932,916.001,346\$3,020,672.50Dutchess1,064\$2,874,300.001,011\$2,681,923.00<	Jefferson	5,708	\$11,840,467.50	5,233	\$11,467,458.45
St. Lawrence4,296\$10,312,767.254,172\$10,482,265.25Allegany3,842\$9,105,399.503,759\$9,218,013.00Wayne3,526\$7,677,424.253,176\$7,170,661.05Rensselaer3,648\$7,541,953.253,546\$7,777,586.23Albany3,061\$7,216,527.752,954\$7,545,523.25Onondaga5,607\$5,441,746.254,136\$5,483,818.75Orleans2,426\$5,401,257.252,319\$5,150,919.75Saratoga1,964\$5,283,832.501,945\$5,392,234.75Broome2,514\$5,199,833.002,156\$4,564,126.75Herkimer1,633\$4,906,638.251,817\$4,927,791.00Suffolk3,149\$4,825,584.914,807\$3,770,257.95Niagara2,301\$4,639,920.502,444\$4,961,790.79Ontario2,488\$4,326,244.252,503\$4,416,255.00Orange7,810\$3,912,824.751,624\$4,046,034.25Oswego3,507\$3,890,373.502,963\$4,100,817.75Franklin1,976\$3,587,108.501,806\$3,708,048.55Clinton1,388\$3,364,345.251,508\$4,047,046.75Chemung1,974\$3,327,740.002,012\$3,405,159.25Fulton1,193\$3,228,985.501,182\$3,289,332.50Yates1,847\$3,097,025.001,987\$3,319,902.75Lewis1,772\$2,932,916.001,846\$3,020,672.50 </td <td>Steuben</td> <td>8,495</td> <td>\$11,410,438.50</td> <td>8,178</td> <td>\$12,142,572.75</td>	Steuben	8,495	\$11,410,438.50	8,178	\$12,142,572.75
Allegany3,842\$9,105,399.503,759\$9,218,013.00Wayne3,526\$7,677,424.253,176\$7,170,661.05Rensselaer3,648\$7,541,953.253,546\$7,777,586.23Albany3,061\$7,216,527.752,954\$7,545,523.25Onondaga5,607\$5,441,746.254,136\$5,483,818.75Orleans2,426\$5,401,257.252,319\$5,150,919.75Saratoga1,964\$5,283,832.501,945\$5,392,234.75Broome2,514\$5,199,833.002,156\$4,564,126.75Herkimer1,633\$4,906,638.251,817\$4,927,791.00Suffolk3,149\$4,825,584.914,807\$3,770,257.95Niagara2,301\$4,639,920.502,444\$4,961,790.79Ontario2,488\$4,326,244.252,503\$4,100,817.75Franklin1,976\$3,890,373.502,963\$4,100,817.75Franklin1,976\$3,327,740.002,012\$3,405,159.25Futon1,193\$3,228,985.501,182\$3,289,332.50Yates1,847\$3,097,025.001,987\$3,319,902.75Lewis1,772\$2,932,916.001,846\$3,020,672.50Dutchess1,064\$2,874,300.001,011\$2,681,923.00Wyoming1,395\$2,849,973.001,398\$2,901,118.06	Cattaraugus	8,507	\$11,286,083.25	9,489	\$11,959,041.35
Wayne3,526\$7,677,424.253,176\$7,170,661.05Rensselaer3,648\$7,541,953.253,546\$7,777,586.23Albany3,061\$7,216,527.752,954\$7,545,523.25Onondaga5,607\$5,441,746.254,136\$5,483,818.75Orleans2,426\$5,401,257.252,319\$5,150,919.75Saratoga1,964\$5,283,832.501,945\$5,392,234.75Broome2,514\$5,199,833.002,156\$4,564,126.75Herkimer1,633\$4,906,638.251,817\$4,927,791.00Suffolk3,149\$4,825,584.914,807\$3,770,257.95Niagara2,301\$4,639,920.502,444\$4,961,790.79Ontario2,488\$4,326,244.252,503\$4,416,255.00Orange7,810\$3,912,824.751,624\$4,046,034.25Oswego3,507\$3,890,373.502,963\$4,100,817.75Franklin1,976\$3,587,108.501,806\$3,708,048.55Clinton1,388\$3,364,345.251,508\$4,047,046.75Chemung1,974\$3,327,740.002,012\$3,3405,159.25Fulton1,193\$3,228,985.501,182\$3,289,332.50Yates1,847\$3,097,025.001,987\$3,319,902.75Lewis1,064\$2,874,300.001,011\$2,681,923.00Wyoming1,395\$2,849,973.001,398\$2,901,118.06	St. Lawrence	4,296	\$10,312,767.25	4,172	\$10,482,265.25
Renselaer3,648\$7,541,953.253,546\$7,777,586.23Albany3,061\$7,216,527.752,954\$7,545,523.25Onondaga5,607\$5,441,746.254,136\$5,483,818.75Orleans2,426\$5,401,257.252,319\$5,150,919.75Saratoga1,964\$5,283,832.501,945\$5,392,234.75Broome2,514\$5,199,833.002,156\$4,564,126.75Herkimer1,633\$4,906,638.251,817\$4,927,791.00Suffolk3,149\$4,825,584.914,807\$3,770,257.95Niagara2,301\$4,639,920.502,444\$4,961,790.79Ontario2,488\$4,326,244.252,503\$4,416,255.00Orange7,810\$3,912,824.751,624\$4,046,034.25Oswego3,507\$3,890,373.502,963\$4,100,817.75Franklin1,976\$3,587,108.501,806\$3,708,048.55Clinton1,388\$3,364,345.251,508\$4,047,046.75Chemung1,974\$3,327,740.002,012\$3,405,159.25Fulton1,193\$3,228,985.501,182\$3,289,332.50Yates1,847\$3,097,025.001,987\$3,319,902.75Lewis1,772\$2,932,916.001,846\$3,020,672.50Dutchess1,064\$2,874,300.001,011\$2,681,923.00Wyoming1,395\$2,849,973.001,398\$2,901,118.06	Allegany	3,842	\$9,105,399.50	3,759	\$9,218,013.00
Albany3,061\$7,216,527.752,954\$7,545,523.25Onondaga5,607\$5,441,746.254,136\$5,483,818.75Orleans2,426\$5,401,257.252,319\$5,150,919.75Saratoga1,964\$5,283,832.501,945\$5,392,234.75Broome2,514\$5,199,833.002,156\$4,564,126.75Herkimer1,633\$4,906,638.251,817\$4,927,791.00Suffolk3,149\$4,825,584.914,807\$3,770,257.95Niagara2,301\$4,639,920.502,444\$4,961,790.79Ontario2,488\$4,326,244.252,503\$4,416,255.00Orange7,810\$3,912,824.751,624\$4,046,034.25Oswego3,507\$3,890,373.502,963\$4,100,817.75Franklin1,976\$3,587,108.501,806\$3,708,048.55Clinton1,388\$3,364,345.251,508\$4,047,046.75Chemung1,974\$3,327,740.002,012\$3,405,159.25Fulton1,193\$3,228,985.501,182\$3,289,332.50Yates1,847\$3,097,025.001,987\$3,319,902.75Lewis1,772\$2,932,916.001,846\$3,020,672.50Dutchess1,064\$2,874,300.001,011\$2,681,923.00Wyoming1,395\$2,849,973.001,398\$2,901,118.06	Wayne	3,526	\$7,677,424.25	3,176	\$7,170,661.05
Onondaga5,607\$5,441,746.254,136\$5,483,818.75Orleans2,426\$5,401,257.252,319\$5,150,919.75Saratoga1,964\$5,283,832.501,945\$5,392,234.75Broome2,514\$5,199,833.002,156\$4,564,126.75Herkimer1,633\$4,906,638.251,817\$4,927,791.00Suffolk3,149\$4,825,584.914,807\$3,770,257.95Niagara2,301\$4,639,920.502,444\$4,961,790.79Ontario2,488\$4,326,244.252,503\$4,416,255.00Orange7,810\$3,912,824.751,624\$4,046,034.25Oswego3,507\$3,890,373.502,963\$4,100,817.75Franklin1,976\$3,587,108.501,806\$3,708,048.55Clinton1,388\$3,364,345.251,508\$4,047,046.75Chemung1,974\$3,327,740.002,012\$3,405,159.25Fulton1,193\$3,228,985.501,182\$3,289,332.50Yates1,847\$3,097,025.001,987\$3,319,902.75Lewis1,772\$2,932,916.001,846\$3,020,672.50Dutchess1,064\$2,874,300.001,011\$2,681,923.00Wyoning1,395\$2,849,973.001,398\$2,901,118.06	Rensselaer	3,648	\$7,541,953.25	3,546	\$7,777,586.23
Orleans2,426\$5,401,257.252,319\$5,150,919.75Saratoga1,964\$5,283,832.501,945\$5,392,234.75Broome2,514\$5,199,833.002,156\$4,564,126.75Herkimer1,633\$4,906,638.251,817\$4,927,791.00Suffolk3,149\$4,825,584.914,807\$3,770,257.95Niagara2,301\$4,639,920.502,444\$4,961,790.79Ontario2,488\$4,326,244.252,503\$4,416,255.00Orange7,810\$3,912,824.751,624\$4,046,034.25Oswego3,507\$3,890,373.502,963\$4,100,817.75Franklin1,976\$3,587,108.501,806\$3,708,048.55Clinton1,388\$3,364,345.251,508\$4,047,046.75Chemung1,974\$3,327,740.002,012\$3,405,159.25Fulton1,193\$3,228,985.501,182\$3,289,332.50Yates1,847\$3,097,025.001,987\$3,319,902.75Lewis1,772\$2,932,916.001,846\$3,020,672.50Dutchess1,064\$2,874,300.001,011\$2,681,923.00Wyoming1,395\$2,849,973.001,398\$2,901,118.06	Albany	3,061	\$7,216,527.75	2,954	\$7,545,523.25
Saratoga1,964\$5,283,832.501,945\$5,392,234.75Broome2,514\$5,199,833.002,156\$4,564,126.75Herkimer1,633\$4,906,638.251,817\$4,927,791.00Suffolk3,149\$4,825,584.914,807\$3,770,257.95Niagara2,301\$4,639,920.502,444\$4,961,790.79Ontario2,488\$4,326,244.252,503\$4,416,255.00Orange7,810\$3,912,824.751,624\$4,046,034.25Oswego3,507\$3,890,373.502,963\$4,100,817.75Franklin1,976\$3,587,108.501,806\$3,708,048.55Clinton1,388\$3,364,345.251,508\$4,047,046.75Chemung1,974\$3,327,740.002,012\$3,405,159.25Fulton1,193\$3,228,985.501,182\$3,289,332.50Yates1,847\$3,097,025.001,987\$3,319,902.75Lewis1,772\$2,932,916.001,846\$3,020,672.50Dutchess1,064\$2,874,300.001,011\$2,681,923.00Wyoming1,395\$2,849,973.001,398\$2,901,118.06	Onondaga	5,607	\$5,441,746.25	4,136	\$5,483,818.75
Broome2,514\$5,199,833.002,156\$4,564,126.75Herkimer1,633\$4,906,638.251,817\$4,927,791.00Suffolk3,149\$4,825,584.914,807\$3,770,257.95Niagara2,301\$4,639,920.502,444\$4,961,790.79Ontario2,488\$4,326,244.252,503\$4,416,255.00Orange7,810\$3,912,824.751,624\$4,046,034.25Oswego3,507\$3,890,373.502,963\$4,100,817.75Franklin1,976\$3,587,108.501,806\$3,708,048.55Clinton1,388\$3,364,345.251,508\$4,047,046.75Chemung1,974\$3,327,740.002,012\$3,405,159.25Fulton1,193\$3,228,985.501,182\$3,289,332.50Yates1,847\$3,097,025.001,987\$3,319,902.75Lewis1,772\$2,932,916.001,846\$3,020,672.50Dutchess1,064\$2,874,300.001,011\$2,681,923.00Wyoming1,395\$2,849,973.001,398\$2,901,118.06	Orleans	2,426	\$5,401,257.25	2,319	\$5,150,919.75
Herkimer1,633\$4,906,638.251,817\$4,927,791.00Suffolk3,149\$4,825,584.914,807\$3,770,257.95Niagara2,301\$4,639,920.502,444\$4,961,790.79Ontario2,488\$4,326,244.252,503\$4,416,255.00Orange7,810\$3,912,824.751,624\$4,046,034.25Oswego3,507\$3,890,373.502,963\$4,100,817.75Franklin1,976\$3,587,108.501,806\$3,708,048.55Clinton1,388\$3,364,345.251,508\$4,047,046.75Fulton1,193\$3,228,985.501,182\$3,289,332.50Yates1,847\$3,097,025.001,987\$3,319,902.75Lewis1,772\$2,932,916.001,846\$3,020,672.50Dutchess1,064\$2,874,300.001,011\$2,681,923.00Wyoming1,395\$2,849,973.001,398\$2,901,118.06	Saratoga	1,964	\$5,283,832.50	1,945	\$5,392,234.75
Suffolk3,149\$4,825,584.914,807\$3,770,257.95Niagara2,301\$4,639,920.502,444\$4,961,790.79Ontario2,488\$4,326,244.252,503\$4,416,255.00Orange7,810\$3,912,824.751,624\$4,046,034.25Oswego3,507\$3,890,373.502,963\$4,100,817.75Franklin1,976\$3,587,108.501,806\$3,708,048.55Clinton1,388\$3,364,345.251,508\$4,047,046.75Chemung1,974\$3,327,740.002,012\$3,405,159.25Fulton1,193\$3,228,985.501,182\$3,289,332.50Yates1,847\$3,097,025.001,987\$3,319,902.75Lewis1,064\$2,874,300.001,011\$2,681,923.00Wyoming1,395\$2,849,973.001,398\$2,901,118.06	Broome	2,514	\$5,199,833.00	2,156	\$4,564,126.75
Niagara2,301\$4,639,920.502,444\$4,961,790.79Ontario2,488\$4,326,244.252,503\$4,416,255.00Orange7,810\$3,912,824.751,624\$4,046,034.25Oswego3,507\$3,890,373.502,963\$4,100,817.75Franklin1,976\$3,587,108.501,806\$3,708,048.55Clinton1,388\$3,364,345.251,508\$4,047,046.75Chemung1,974\$3,327,740.002,012\$3,405,159.25Fulton1,193\$3,228,985.501,182\$3,289,332.50Yates1,847\$3,097,025.001,987\$3,319,902.75Lewis1,772\$2,932,916.001,846\$3,020,672.50Dutchess1,064\$2,874,300.001,011\$2,681,923.00Wyoming1,395\$2,849,973.001,398\$2,901,118.06	Herkimer	1,633	\$4,906,638.25	1,817	\$4,927,791.00
Ontario2,488\$4,326,244.252,503\$4,416,255.00Orange7,810\$3,912,824.751,624\$4,046,034.25Oswego3,507\$3,890,373.502,963\$4,100,817.75Franklin1,976\$3,587,108.501,806\$3,708,048.55Clinton1,388\$3,364,345.251,508\$4,047,046.75Chemung1,974\$3,327,740.002,012\$3,405,159.25Fulton1,193\$3,228,985.501,182\$3,289,332.50Yates1,847\$3,097,025.001,987\$3,319,902.75Lewis1,772\$2,932,916.001,846\$3,020,672.50Dutchess1,064\$2,874,300.001,011\$2,681,923.00Wyoming1,395\$2,849,973.001,398\$2,901,118.06	Suffolk	3,149	\$4,825,584.91	4,807	\$3,770,257.95
Orange7,810\$3,912,824.751,624\$4,046,034.25Oswego3,507\$3,890,373.502,963\$4,100,817.75Franklin1,976\$3,587,108.501,806\$3,708,048.55Clinton1,388\$3,364,345.251,508\$4,047,046.75Chemung1,974\$3,327,740.002,012\$3,405,159.25Fulton1,193\$3,228,985.501,182\$3,289,332.50Yates1,847\$3,097,025.001,987\$3,319,902.75Lewis1,772\$2,932,916.001,846\$3,020,672.50Dutchess1,064\$2,874,300.001,011\$2,681,923.00Wyoming1,395\$2,849,973.001,398\$2,901,118.06	Niagara	2,301	\$4,639,920.50	2,444	\$4,961,790.79
Oswego3,507\$3,890,373.502,963\$4,100,817.75Franklin1,976\$3,587,108.501,806\$3,708,048.55Clinton1,388\$3,364,345.251,508\$4,047,046.75Chemung1,974\$3,327,740.002,012\$3,405,159.25Fulton1,193\$3,228,985.501,182\$3,289,332.50Yates1,847\$3,097,025.001,987\$3,319,902.75Lewis1,772\$2,932,916.001,846\$3,020,672.50Dutchess1,064\$2,874,300.001,011\$2,681,923.00Wyoming1,395\$2,849,973.001,398\$2,901,118.06	Ontario	2,488	\$4,326,244.25	2,503	\$4,416,255.00
Franklin1,976\$3,587,108.501,806\$3,708,048.55Clinton1,388\$3,364,345.251,508\$4,047,046.75Chemung1,974\$3,327,740.002,012\$3,405,159.25Fulton1,193\$3,228,985.501,182\$3,289,332.50Yates1,847\$3,097,025.001,987\$3,319,902.75Lewis1,772\$2,932,916.001,846\$3,020,672.50Dutchess1,064\$2,874,300.001,011\$2,681,923.00Wyoming1,395\$2,849,973.001,398\$2,901,118.06	Orange	7,810	\$3,912,824.75	1,624	\$4,046,034.25
Clinton1,388\$3,364,345.251,508\$4,047,046.75Chemung1,974\$3,327,740.002,012\$3,405,159.25Fulton1,193\$3,228,985.501,182\$3,289,332.50Yates1,847\$3,097,025.001,987\$3,319,902.75Lewis1,772\$2,932,916.001,846\$3,020,672.50Dutchess1,064\$2,874,300.001,011\$2,681,923.00Wyoming1,395\$2,849,973.001,398\$2,901,118.06	Oswego	3,507	\$3,890,373.50	2,963	\$4,100,817.75
Chemung1,974\$3,327,740.002,012\$3,405,159.25Fulton1,193\$3,228,985.501,182\$3,289,332.50Yates1,847\$3,097,025.001,987\$3,319,902.75Lewis1,772\$2,932,916.001,846\$3,020,672.50Dutchess1,064\$2,874,300.001,011\$2,681,923.00Wyoming1,395\$2,849,973.001,398\$2,901,118.06	Franklin	1,976	\$3,587,108.50	1,806	\$3,708,048.55
Fulton1,193\$3,228,985.501,182\$3,289,332.50Yates1,847\$3,097,025.001,987\$3,319,902.75Lewis1,772\$2,932,916.001,846\$3,020,672.50Dutchess1,064\$2,874,300.001,011\$2,681,923.00Wyoming1,395\$2,849,973.001,398\$2,901,118.06	Clinton	1,388	\$3,364,345.25	1,508	\$4,047,046.75
Yates1,847\$3,097,025.001,987\$3,319,902.75Lewis1,772\$2,932,916.001,846\$3,020,672.50Dutchess1,064\$2,874,300.001,011\$2,681,923.00Wyoming1,395\$2,849,973.001,398\$2,901,118.06	Chemung	1,974	\$3,327,740.00	2,012	\$3,405,159.25
Lewis1,772\$2,932,916.001,846\$3,020,672.50Dutchess1,064\$2,874,300.001,011\$2,681,923.00Wyoming1,395\$2,849,973.001,398\$2,901,118.06	Fulton	1,193	\$3,228,985.50	1,182	\$3,289,332.50
Dutchess1,064\$2,874,300.001,011\$2,681,923.00Wyoming1,395\$2,849,973.001,398\$2,901,118.06	Yates	1,847	\$3,097,025.00	1,987	\$3,319,902.75
Wyoming1,395\$2,849,973.001,398\$2,901,118.06	Lewis	1,772	\$2,932,916.00	1,846	\$3,020,672.50
Wyoming1,395\$2,849,973.001,398\$2,901,118.06	Dutchess	1,064	\$2,874,300.00	1,011	\$2,681,923.00
				-	
	• •				

CHARITABLE GAMING BELL JAR HANDLE & DEALS SOLD BY COUNTY

	20	2007		2006	
COUNTY	NUMBER OF DEALS	HANDLE	NUMBER OF DEALS	Handle	
Seneca	1,411	\$2,778,769.50	1,612	\$3,163,500.25	
Cortland	1,096	\$2,663,253.50	943	\$2,454,883.00	
Warren	989	\$2,585,118.75	872	\$2,395,340.50	
Tompkins	957	\$2,442,212.00	782	\$2,154,010.00	
Schenectady	1,243	\$2,433,953.50	896	\$1,959,085.25	
Westchester	4,855	\$2,378,646.75	811	\$2,028,874.25	
Ulster	1,122	\$2,361,616.00	948	\$2,001,874.75	
Schuyler	1,026	\$2,246,265.00	878	\$2,083,335.50	
Washington	878	\$1,889,188.25	777	\$1,700,589.75	
Montgomery	1,247	\$1,840,598.75	1,146	\$1,921,936.00	
Livingston	1,936	\$1,587,509.00	1,746	\$1,921,930.00	
Tioga	759	\$1,501,575.50	607	\$1,445,185.20	
Genesee	674	\$1,447,761.25	581	\$1,268,638.75	
Delaware	693	\$1,363,300.50	741	\$1,579,872.90	
Otsego	517	\$1,308,484.75	504	\$1,325,996.30	
Essex	625	\$1,086,003.00	567	\$993,918.75	
Madison	568	\$1,007,529.25	661	\$904,242.00	
Queens	3,433	\$968,075.50	384	\$1,118,712.00	
Chenango	72,990	\$925,247.00	340	\$833,943.00	
Rockland	328	\$907,134.00	304	\$835,180.50	
Nassau	1,102	\$847,744.25	685	\$662,595.00	
Schoharie	348	\$670,731.00	380	\$789,049.75	
Richmond	279	\$635,912.00	190	\$454,557.75	
Putnam	356	\$570,128.00	176	\$521,531.25	
Columbia	232	\$440,367.00	194	\$372,913.25	
Greene	148	\$339,261.00	146	\$365,547.50	
Sullivan	78	\$159,971.50	67	\$132,641.50	
Kings	84	\$109,160.00	68	\$86,761.75	
Bronx	49	\$104,801.00	44	\$104,141.00	
New York	13	\$28,556.00	5	\$11,205.50	
Hamilton	1	\$1,199.50	1	\$999.75	
	1	ψ1,177.50	1	φ222.13	

2007 BOARD RULES

The Board adopted the following rules in 2007

Account Wagering A new Part 5300 was passed by emergency adoption to establish licensing and regulatory standards in relation to the conduct of internet and telephone account wagering by New York authorized parimutuel operators.

Use of the Whip in Harness Racing An amendment to Rule 4117.8(c)(3) to permit the reasonable use of the whip at one-quarter of a mile before the finish in place of the previous permitted use from the oneeighth distance before the finish.

Blood Gas Testing Procedures Amendments to Parts 4038, 4043, 4109, and 4120 to authorize and provide procedures for testing, and to govern related matters, including disciplinary action, in order to detect and deter the practice known as "milkshaking" in harness and thoroughbred racing.

Games of Chance and Bingo New Rules 5620.23 and 5620.24 to authorize the conduct of the games of chance known as Treasure Chest Raffles and Search for the Queen of Hearts



Wagering While on Duty Amendments to Rules 4005.4 and 4122.10 to prohibit pari-mutuel department employees of harness and thoroughbred tracks from betting during those parts of any day on which the employee is actually working in that capacity.

Disqualification of a Horse An amendment to thoroughbred Rule 4035.2 (by emergency adoption) to prohibit intentional or careless interference during a race. This amendment clarifies the authority of the stewards concerning situations that were not addressed specifically by the prior provisions of this Rule.

Failure to Finish as Result of Break from Gait An amendment to harness Rule 4117.2 provides the judges with discretion to determine the appropriate order of finish at a track without a continuous hub rail where a horse leaves the course as a result of a break from its gait.



Single–Service Use of Syringes and Needles An amendment to Rules 4043.11 and 4120.16 to mandate that all hypodermic syringes and needles be used only once by licensed veterinarians, and to provide for the collection, security and disposal of the used syringes and needles.



2007 Legislation Affecting the Racing and Wagering Board

Chapter 60 of the Laws of 2007 Extended various simulcasting authorizations in Article X of the Racing, Pari-Mutuel Wagering and Breeding Law through June 30, 2008. Chapter 60 also extended, through December 31, 2008, the existing tax rate and payments to the New York State Thoroughbred Breeding and Development Fund on regular and multiple wagers placed on-track on races conducted by the non-profit racing association.

Chapter 169 of the Laws of 2007

Amended Section 213-a of the Racing, Pari-Mutuel Wagering and Breeding Law and various provisions of the Workers' Compensation Law to clarify that workers' compensation benefits secured by the Jockey Injury Compensation Fund are for the benefit of those jockeys and exercise riders who are licensed by the Racing and Wagering Board.

Chapter 293 of the Laws of 2007

Renumbered Racing, Pari-Mutuel Wagering and Breeding Law Section 910 to Section 912 in relation to the Task Force on Retired Race Horses. This law extended the authorization for the Task Force through December 31, 2009, amended the date for issuance of the report, and added a requirement for investigation of the use of artificial turf at race Chapter 197 of the Laws of 2007 Amended Sections 245, 330, and 431 of the Racing, Pari-Mutuel Wagering and Breeding Law to authorize the Chairperson of the New York State Racing and Wagering Board to designate another person to act in his stead in the event of his inability to attend a meeting of three racing industry-related breeding funds. The Chairperson of the Racing and Wagering Board is a member of each of these public benefit corporations.

Chapter 441 of the Laws of 2007 Amended Section 495-a of the General Municipal Law in relation to the conduct of bingo. This law authorized the conduct of bingo games without a license provided no participant or other person pays anything of value for the opportunity to participate, such conducted games are in municipalities which have authorized the conduct of licensed and such games are bingo. conducted in private homes or enumerated types of residential complexes, or by certain bona fide charitable organizations and entertainment businesses. This is generally known as "free bingo."

Chapter 162 of the Laws of 2007

AmendedSection476oftheGeneralMunicipalLawtoauthorizetheconductofbonusballbingoeffectiveJuly 3, 2007.

Chapter 440 of the Laws of 2007 Amended Section 221 of the Racing, Pari-Mutuel Wagering and Breeding Law by providing an increased percentage of thoroughbred purses be withheld and paid for a limited period of to the representative time horsemen's association at tracks operated by the non-profit racing association.

Chapter 535 of the Laws of 2007

Added a new Section 912 to the Racing, Pari-Mutuel Wagering and Breeding Law in relation to the recognition and enforcement by the New York State Racing and Wagering Board of license denials, suspensions and revocations imposed by other racing and gambling jurisdictions.

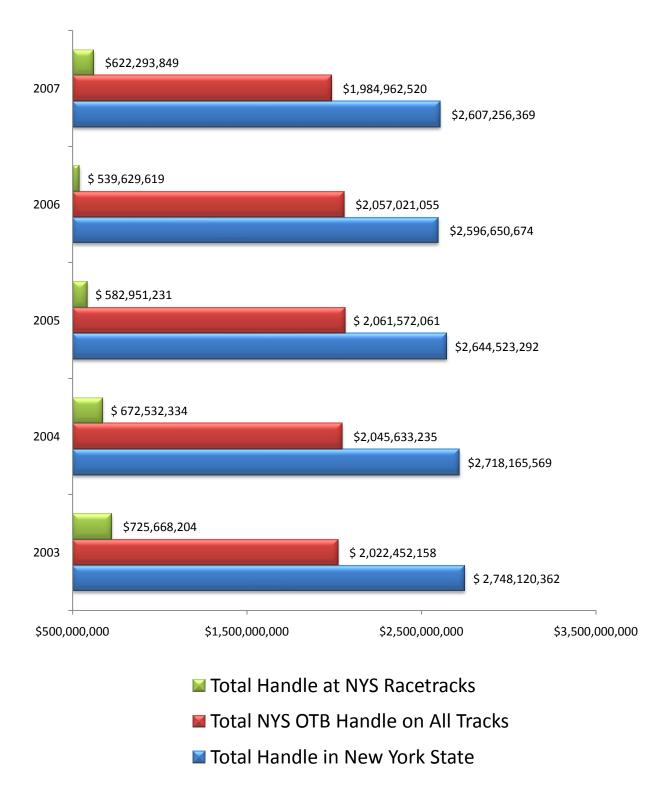
Chapter 681 of the Laws of 2007

Amended Section 532 of the Racing, Pari-Mutuel Wagering and Breeding Law in relation to the distribution of surcharge payments by extending through August 31, 2012 the previously enacted authorization for payment to Buffalo Raceway of 50% of the Section 532 surcharge on winning wagers placed on races conducted at that harness racetrack.

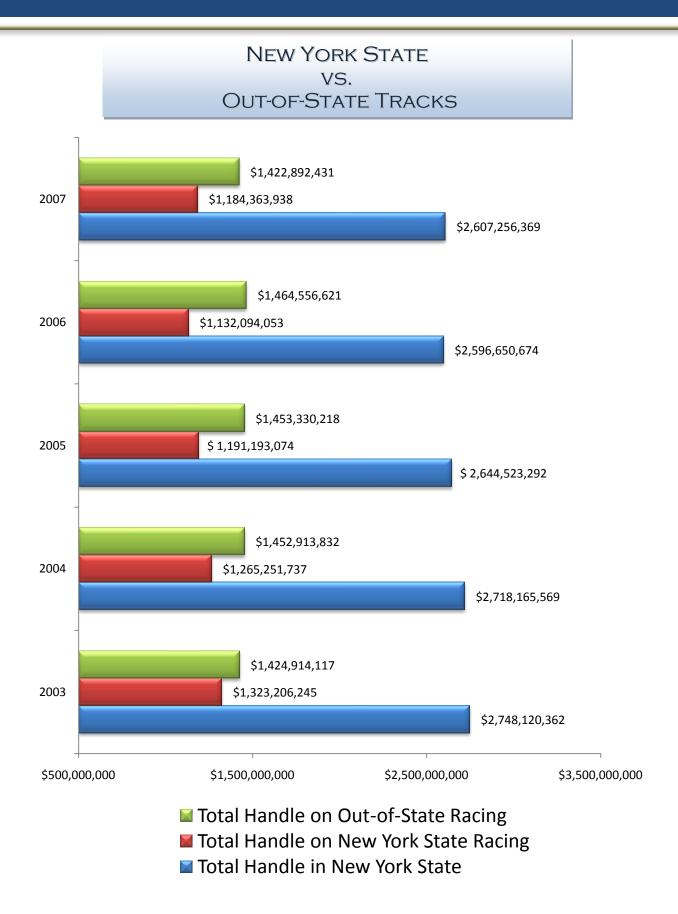


TOTAL PARJ-MUTUEL HANDLE



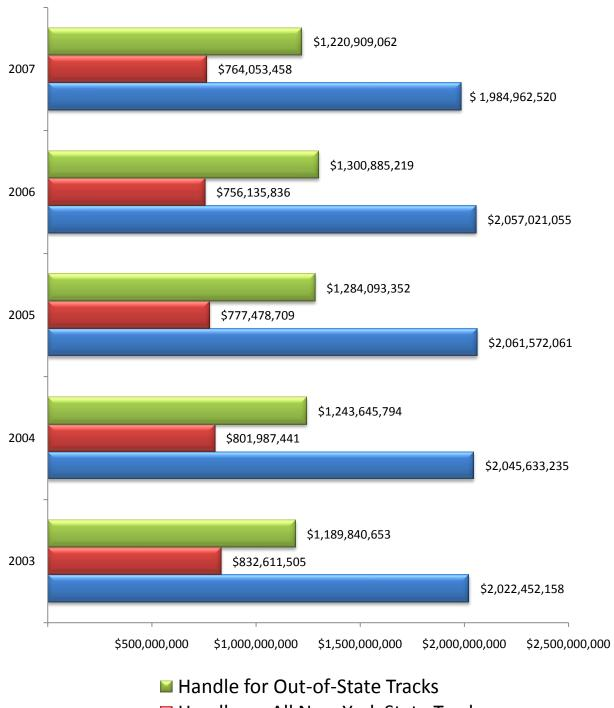


TOTAL PARJ-MUTUEL HANDLE



TOTAL OTB HANDLE IN NEW YORK

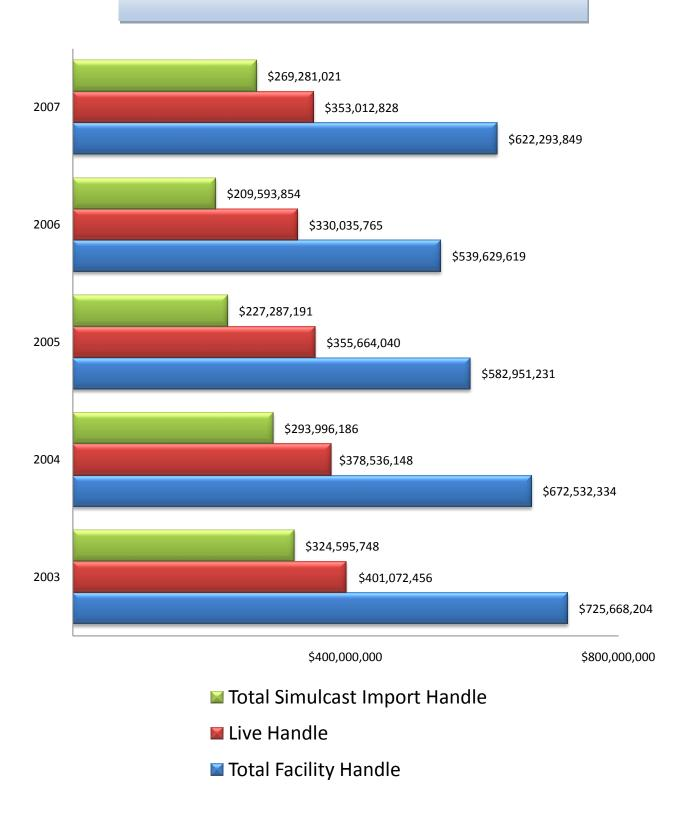
NEW YORK STATE VS. OUT-OF-STATE TRACKS



- Handle on All New York State Tracks
- Total NYS OTB Handle on All Tracks

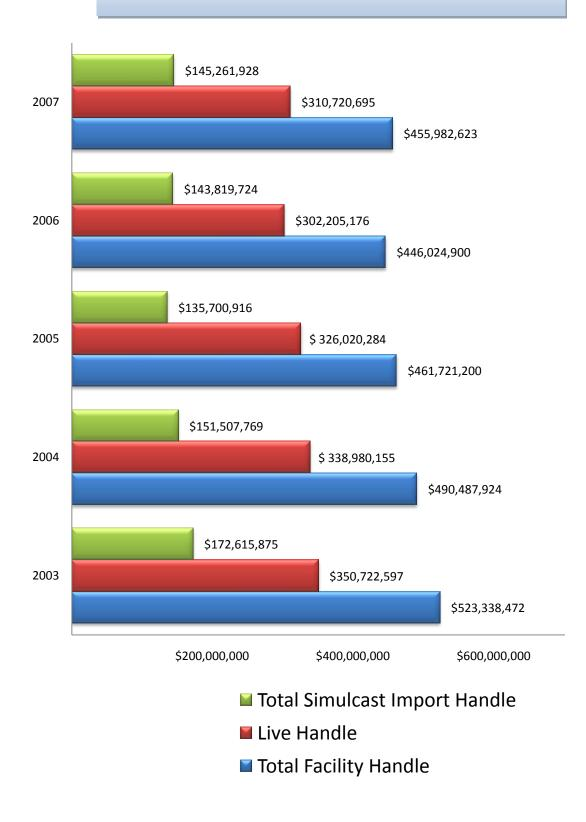
NEW YORK THOROUGHBRED HARNESS TRACKS

TOTAL PARI-MUTUEL HANDLE



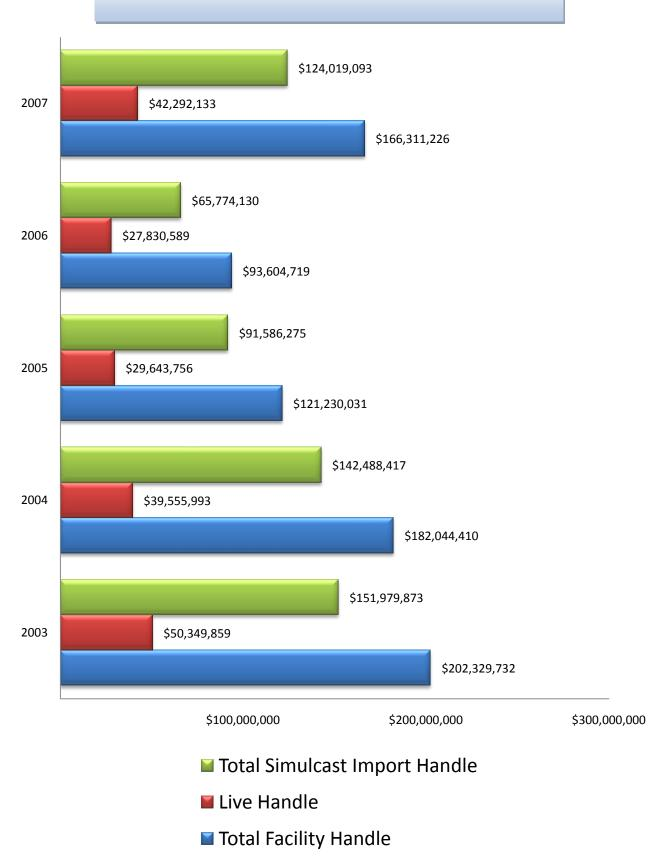
NEW YORK THOROUGHBRED TRACKS





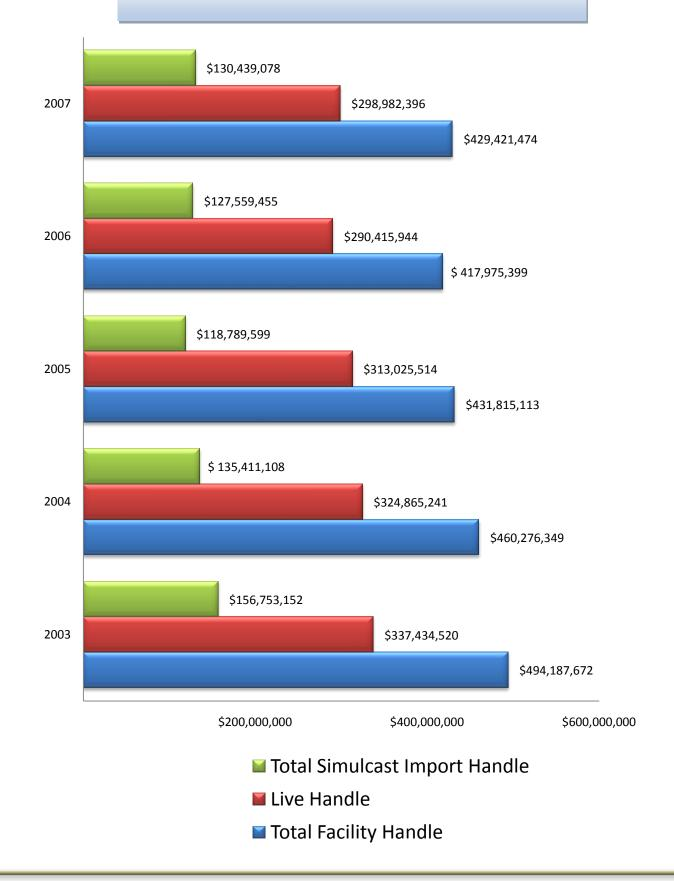
NEW YORK HARNESS TRACKS

TOTAL PARI-MUTUEL HANDLE

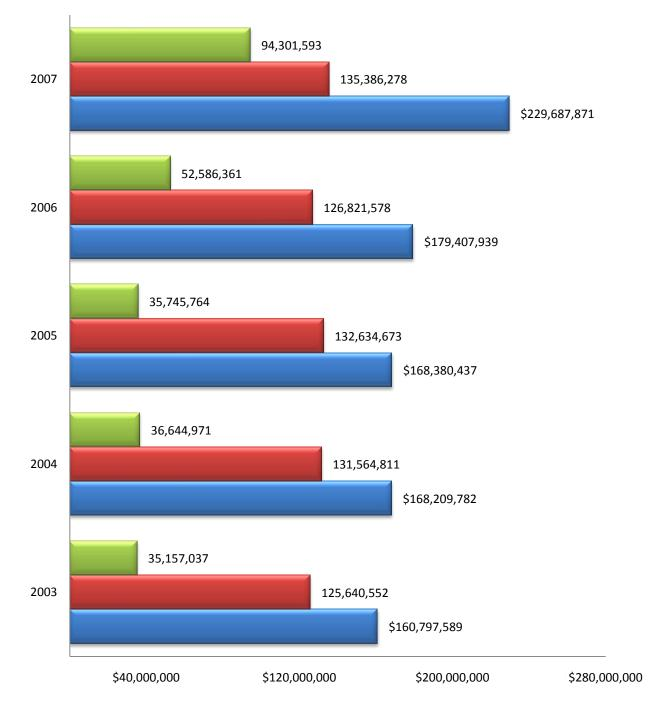


NYRA Aqueduct, Belmont, Saratoga

TOTAL PARI-MUTUEL HANDLE



GROSS PURSES PAID AT NEW YORK STATE RACETRACKS



Total New York State Harness Tracks

Total New York State Thoroughbred Tracks

Total New York State Racetracks

GROSS PURSES New York State & Nationwide

PURSES PAID AT THOROUGHBRED TRACKS

State	Gross Purses	Number of Races	Average Purse Per Race	Starters	Starts	Average Field	Average Starts Per Runner
California	\$179,231,621	5,055	\$35,456	8,438	40,045	7.9	4.7
New York	\$142,120,921	3,664	\$38,788	6,554	29,320	8.0	4.5
Louisiana	\$95,328,892	3,547	\$26,876	7,658	32,233	9.1	4.2
Florida	\$90,215,130	3,660	\$24,649	7,584	30,423	8.3	4.0
Kentucky	\$81,693,968	2,658	\$30,735	7,663	23,180	8.7	3.0
Pennsylvania	\$76,280,710	3,748	\$20,352	7,400	30,214	8.1	4.1
West Virginia	\$73,309,674	4,357	\$16,826	8,818	37,581	8.6	4.3
New Jersey	\$67,775,266	1,167	\$58,076	2,909	8,730	7.5	3.0
Illinois	\$65,564,874	2,699	\$24,292	4,650	21,475	8.0	4.6
Maryland	\$43,828,800	1,774	\$24,706	4,482	14,080	7.9	3.1
Delaware	\$35,299,668	1,116	\$31,631	3,005	7,538	6.8	2.5
New Mexico	\$30,946,970	1,572	\$19,686	2,846	13,585	8.6	4.8
Texas	\$25,641,230	1,713	\$14,969	3,652	14,993	8.8	4.1
Ohio	\$22,498,200	2,805	\$8,021	4,846	22,860	8.2	4.7
Oklahoma	\$21,077,405	1,238	\$17,025	2,976	11,441	9.2	3.8

Data provided by The Jockey Club. Purses include monies not won and returned to state breeder or other funds, but do not include retroactive payments

PURSES PAID AT HARNESS TRACKS

State	Gross Purses	Number of Races	Average Purse Per Race
New York	\$97,690,587	11,051	\$8,840
New Jersey	\$68.845,118	3,972	\$17,333
Pennsylvania	\$58,962,521	5,448	\$10,823
Delaware	\$45,022,950	3,607	\$12,482
Illinois	\$31,368,196	3,948	\$7,945
Ohio	\$21,319,553	5,807	\$3,671
Michigan	\$14,993,991	3,618	\$4,144
Indiana	\$14,909,988	1,855	\$8,038
Florida	\$12,890,434	1,946	\$6,624
Kentucky	\$12,229,870	626	\$19,537
California	\$9,704,630	2,343	\$4,142
Maryland	\$7,012,293	1,629	\$4,305
Maine	\$5,643,137	1,767	\$3,194
Massachusetts	\$3,276,661	951	\$3,445
New Hampshire	\$2,955,593	580	\$5,096
Virginia	\$2,066,709	343	\$6,025

Data provided by The United States Trotting Association

THOROUGHBRED TRACKS

AQUEDUCT		Year Race Dates		Attendance	
		2007	116	319,614	
110-00 Rockaway Boulevard		2006	121	369,874	
Jamaica, New York 11417		2005	121	371,012	
Phone: (718) 641-4700 Website: www.nyra.com/Aqueduct		2004	123	461,305	
		2003	122	554,058	
Year	Total Facility Handle	Live Han	ive Handle Simulcast Import Handle		
2007	\$ 134,842,831	\$ 72,965	,575 \$	61,877,256	
2006	\$ 152,691,402	\$ 80,780	,116 \$	71,911,286	
2005	\$ 144,752,167	\$ 79,159	,096 \$	65,593,071	
2004	\$ 173,284,748	\$ 95,514	,272 \$	77,770,476	
2003	\$ 194,828,473	\$ 101,956	,483 \$	92,871,990	

BELM	ONT	Year	Race Dates	Attendance	
PARK PARK		2007	92	545,576	
		2006	92	530,303	
2150 Hempstead Turnpike Elmont, New York 11003 Phone: (516) 488-6000 Website: www.nyra.com/Belmont		2005	97	827,548	
		2004	93	670,417	
		2003	93	703,456	
Year	Total Facility Handle	Live Har	ıdle Simu	Simulcast Import Handle	
2007	\$ 161,689,223	\$ 102,998	3,780	\$ 58,690,443	
2006	\$ 154,882,849	\$ 108,393	3,724	\$ 46, 489,125	
2005	\$ 154,370,223	\$ 116,487	7,459	\$ 37,882,764	
2004	\$ 152,553,258	\$ 113,576	5,195	\$ 38,977,063	
2003	\$ 164,468,817	\$ 118,069	9,796	\$ 46,399,021	






THOROUGHBRED TRACKS

		Year	Race Date	es Attendance	
SARATOGA Union Avenue Saratoga Springs, NY 12866 Phone: (518) 584-6200		2007	36	1,018,273	
		2006	35	966,033	
		2005	36	999,215	
		2004	36	1,040,668	
Website:	Website: www.nyra.com/Saratoga		36	1,049,309	
Year	Total Facility Handle	Live	Handle	Simulcast Import Handle	
2007	\$ 132,889,420	\$ 123,	018,041	\$ 9,871,379	
2006	\$ 110,401,148	\$ 101,	242,104	\$ 9,159,044	
2005	\$ 132,692,723	\$ 117,	378,959	\$ 15,313,764	
2004	\$ 134,438,443	\$ 115,	774,774	\$ 18,663,569	
2003	\$ 134,890,382	\$ 117,408,241		\$ 17,482,141	

PO Box 25250		Year	Race Dates	Attendance	
		2007	158	231,722	
		2006	156	233,218	
		2005	160	241,270	
Farmington, New York 14425 Phone: (716) 924-3232		2004	157	236,322	
Website: www.fingerlakesracetrack.com		2003	154	190,353	
Year	Total Facility Handle	Live Hand	le Simu	ulcast Import Handle	
2007	\$ 26,561,149	\$ 11,738,2	99	\$ 14,822,850	
2006	\$ 28,049,501	\$ 11,789,2	32	\$ 16,260,269	
2005	\$ 29,906,087	\$ 12,994,7	70	\$ 16,911,317	
2004	\$ 30,211,575	\$ 14,114,9	014	\$ 16,096,661	
2003	\$ 29,150,800	\$ 13,288,0	77	\$ 15,862,723	





HARNESS TRACKS

B		Year	Race Dates	Attendance		
BATAVIA DOWNS		2007	57	130,030		
		2006	57	N/A		
WESTERN REGIONAL OFF-TRACK BETTING		2005**	58	N/A		
8315 Park	Road	2004	2	1,837		
Batavia, N	Batavia, New York 14020		68	70,197		
Phone: (7	Phone: (716) 343-3750		**Began free admission and stopped tracking attendance.			
Website: v	vww.batavia-downs.com					
Year	Total Facility Handle	Live Ha	andle Simul	cast Import Handle		
2007	\$ 7,162,831	\$ 2,09	8,565	\$ 5,064,266		
2006	\$ 7,708,163	\$ 2,00	1,660	\$ 5,706,503		
2005	\$ 8,822,082	\$ 2,46	7,716	\$ 6,354,366		
2004	\$ 4,558,187	\$ 11	3,980	\$ 4,444,207		
2003	\$ 10,291,457	\$ 3,42	0,176	\$ 6,871,281		

SINCE 1942		Year	Race Dates	Attendance	
		2007	82	44,843	
		2006	84	52,339	
	TALO RACENT		84	53,898	
PO Box 38 Hamburg, New York 14075		2004	87	57,907	
0,	Phone: (716) 649-1280		66	41,832	
Website: w	ww.buffaloraceway.com				
Year	Total Facility Handle	Live Han	ile Simul	Simulcast Import Handle	
2007	\$ 12,301,716	\$ 2,613,2	18	\$ 9,688,498	
2006	\$ 12,262,514	\$ 3,075,6	93	\$ 9,186,821	
2005	\$ 12,473,830	\$ 3,343,3	376	\$ 9,130,454	
2004	\$ 13,081,519	\$ 3,666,7	'94	\$ 9,414,725	
2003	\$ 12,920,173	\$ 2,792,2	84	\$ 10,127,889	



HARNESS TRACKS

		Year	Race Dates	Attendance
A.		2007	219	N/A
Monti	Cello	2006	246	N/A
		2005	235	N/A
204 Route		2004**	230	N/A
	o, New York 12701 45) 794-4100	2003	204	54,267
	www.monticelloraceway.com	**Began fr	ee admission and sto	pped tracking attendance.
Year	Total Facility Handle	Live Ha	ndle Simu	lcast Import Handle
2007	\$ 12,995,315	\$ 5,369	,843	\$ 7,625,472
2006	\$ 16,359,753	\$ 8,214	,936	\$ 8,144,817
2005	\$ 16,296,276	\$ 8,299	,034	\$ 7,997,242
2004	\$ 14,872,537	\$ 6,270	,555	\$ 8,601,982
2003	\$ 16,052,175	\$ 7,224	,785	\$ 8,827,390

		Year	Race Dates	Attendance
		2007	169	N/A
SARATO	GA	2006	171	N/A
GAMING AND RA	CEWAY	2005	173	N/A
PO Box 35 Saratoga S	Springs, New York 12866	2004	165	N/A
	18) 584-2110	2003	129	N/A
Website:w	Website:www.saratogaraceway.com		admission and stopp	oed tracking
Year	Total Facility Handle	Live Handle	Simulcas	st Import Handle
2007	\$ 39,910,441	\$ 7,721,731	\$ 3	2,188,710
2006	\$ 40,631,280	\$ 8,831,610	\$ 3	1,799,670
2005	\$ 37,044,965	\$ 8,278,060	\$ 2	8,766,905
2004	\$ 39,092,822	\$ 8,826,475	\$ 3	0,266,347
2003	\$ 31,644,865	\$ 6,145,003	\$ 2	5,499,862

A DOWAN A DOWAN A DOWAN		Year	Rac	e Dates	Attendance
		2007		58	943,465
ENTERTAINMEN	CAMING - RACING			51	134,800
2384 W River Rd Nichols, NY 13812-1406					
Phone: 1-888-946-8464					
http://ww	w.tiogadowns.com/				
Year	Total Facility Handle	Live Har	ndle	Simul	cast Import Handle
2007	\$ 6,724,569	\$ 2,200,	076		\$ 4,524,493
2006	\$ 4,727,065	\$ 2,374,	822		\$ 2,352,243

HARNESS TRACKS



The New	Year	Race Dates	Attendance
	2007	80	79,250
PO Box 860	2006*	30	53,005
Vernon, New York 13476-0860	2005**	0	0
Phone: (315) 829-2201	2004**	44	58,941
Website: www.vernondowns.com	2003	93	108.859

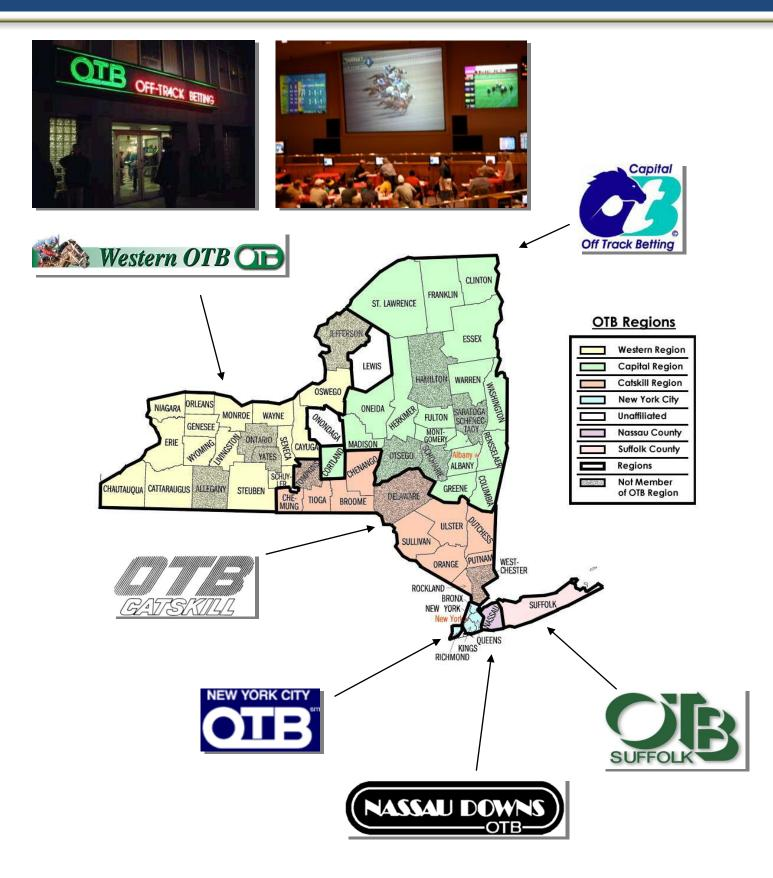
Year	Total Facility Handle	Live Handle	Simulcast Import Handle
2007	\$ 13,940,634	\$ 3,594,215	\$ 10,346,419
2006*	\$ 4,601,536	\$ 1,684,169	\$ 2,917,367
2005**	\$ O	\$0	\$ O
2004**	\$ 10,421,499	\$ 2,138,229	\$ 8,283,270
2003	\$ 19,289,465	\$ 4,711,200	\$ 14,578,265

** Vernon Downs closed in July 2004 and remained closed in calendar year 2005. * Vernon Downs raced only a total of 30 race dates in 2006.

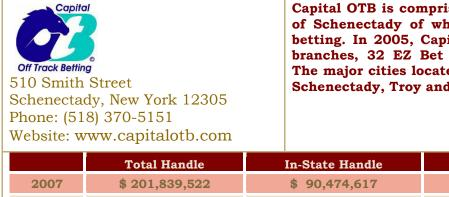
	•	Year	Race Dates	Attendance
	<u> </u>	2007	307	N/A
Yonkers Re	iceman	2006*	32	N/A
810 Centr	al Park Avenue	2005**	105	58,835
· · · · · · · · · · · · · · · · · · ·	New York 10704	2004	207	115,763
× *	14) 968-4200	2003	235	142,929
Website: v	vww.yonkersraceway.com			
Year	Total Facility Handle	Live Han	dle Sim	ulcast Import Handle
2007	\$ 73,275,720	\$ 18,694,4	485	\$ 54,581,235
2007 2006	\$ 73,275,720 \$ 7,314,408	\$ 18,694,4 \$ 1,647,4		\$ 54,581,235 \$ 5,666,709
			699	
2006	\$ 7,314,408	\$ 1,647,0	6 99 069	\$ 5,666,709
2006 2005**	\$ 7,314,408 \$ 45,782,377	\$ 1,647, \$ 6,445,	699 069 511	\$ 5,666,709 \$ 39,337,308

* Yonkers Raceway only totaled 32 race dates in 2006.

OFF-TRACK BETTING CORPORATIONS REGIONAL MAP



OFF-TRACK BETTING CORPORATIONS



Capital OTB is comprised of 21 counties and the City of Schenectady of which 17 participate in off-track betting. In 2005, Capital OTB operated 43 simulcast branches, 32 EZ Bet locations and one teletheater. The major cities located within the region are Albany, Schenectady, Troy and Utica.

	Total Handle	In-State Handle	Out-of-State Handle
2007	\$ 201,839,522	\$ 90,474,617	\$ 111,364,905
2006	\$ 209,922,787	\$ 90,842,598	\$ 119,080,189
2005	\$ 213,061,004	\$ 91,661,249	\$ 121,399,755
2004	\$ 212,235,503	\$ 94,983,845	\$ 113,270,266
2003	\$ 220,865,269	\$ 98,819,072	\$ 122,046,197

<i>CATSKILL</i> PO Box 3000 Pomona, New York 10970 Phone: (845) 362-0400 Website: www.catskillotb.com		participate as members Catskill OTB operated teletheater, one non-sin locations. Some of the	Catskill OTB is comprised of 13 counties, of which 10 participate as members of this corporation. In 2005, Catskill OTB operated 23 simulcast branches, one teletheater, one non-simulcast branch and two remote locations. Some of the larger cities served by Catskill OTB are Binghamton, Elmira, Kingston, Middletown, Newburgh and Suffern.	
	Total Handle	In-State Handle	Out-of-State Handle	
2007	\$ 131,807,834	\$ 48,429,010	\$ 83,378,824	
2006	\$ 143,032,748	\$ 48,103,786	\$ 94,928,962	
2005	\$ 146,522,643	\$ 50,557,107	\$ 95,965,536	
2004	\$ 143,119,690	\$ 50,587,999	\$ 89,530,234	
2003	\$ 143,265,650	\$ 55,108,897	\$ 88,156,753	

220 Fulton . Hempstead, Phone: (516	New York 11550	2005, Nassau OTB o	prised of only Nassau County. In operated 12 simulcast branches, d one restaurant facility with
	Total Handle	In-State Handle	Out-of-State Handle
2007	\$ 293,523,497	\$ 121,404,884	\$ 172,118,613
2006	\$ 307,674,951	\$ 122,375,700	\$ 185,299,251
2005	\$ 311,114,349	\$ 127,037,426	\$ 184,076,923
2004	\$ 299,355,534	\$ 126,630,364	\$ 169,115,866
2003	\$ 261,867,738	\$ 115,982,374	\$ 145,885,364

OFF-TRACK BETTING CORPORATIONS



1501 Broadway New York, New York 10036 Phone: (212) 221-5200 Website: www.nycotb.com

New York City OTB is comprised of 5 counties: New York, Kings, Richmond, Bronx, and Queens. In 2005, New York City OTB operated 64 simulcast branches and 3 teletheaters. New York City OTB operates 9 "mini-branches" which are located within existing, privately owned restaurants.

	Total Handle	In-State Handle	Out-of-State Handle
2007	\$ 1,030,197,904	\$ 369,295,039	\$ 660,902,865
2006	\$ 1,060,984,126	\$ 362,930,405	\$ 698,053,721
2005	\$ 1,046,424,502	\$ 370,976,916	\$ 675,447,586
2004	\$ 1,036,088,072	\$ 384,350,271	\$ 640,228,176
2003	\$ 1,025,066,708	\$ 406,048,851	\$ 619,017,857

Phone: (631	, New York 11787	2005, Suffolk OTB o	d entirely in Suffolk County. In operated 13 simulcast branches, one restaurant branch.
	Total Handle	In-State Handle	Out-of-State Handle
2007	\$ 188,158,721	\$ 77,956,373	\$ 110,202,348
2006	\$ 195,177,802	\$ 77,581,100	\$ 117,596,702
2005	\$ 199,046,909	\$ 80,617,368	\$ 118,429,541
2004	\$ 205,292,864	\$ 86,334,035	\$ 115,913,065
2003	\$ 211,476,632	\$ 93,889,921	\$ 117,586,711



700 Ellicott Street Batavia, New York 14020 Phone: (800) 724-2000 Website: www.westernotb.com Western OTB is comprised of 18 counties, 15 of which participate in off-track betting. The two major cities served by Western OTB are Buffalo and Rochester. In 2005, Western OTB operated 37 simulcast branches, one teletheater and one remote branch.

	Total Handle	In-State Handle	Out-of-State Handle
2007	\$ 139,435,042	\$ 56,493,535	\$ 82,941,507
2006	\$ 140,228,641	\$ 54,302,247	\$ 85,926,394
2005	\$ 145,402,654	\$ 56,628,643	\$ 88,774,011
2004	\$ 149,541,572	\$ 59,100,927	\$ 87,665,721
2003	\$ 159,910,161	\$ 62,762,390	\$ 97,147,771

2007 TOTAL BETTING ON NEW YORK RACES ON-TRACK, OFF-TRACK AND OUT-OF-STATE

	NYRA	Finger Lakes	Batavia	Buffalo	Monticello	Saratoga Harness	Tioga	Vernon	Yonkers	TOTAL
ON-TRACK LIVE	\$ <u>298,982,396</u> \$	\$	2,098,565	\$ <u>2,613,218</u> \$	\$ <u> </u>	<u>7,721,731</u> \$	2,200,076	\$ <u>3,594,215</u> \$	<u>18,694,485</u> \$	353,012,828
SIMULCAST EXPORTS: Exported to NYS Tracks: * NYRA	11,588,715	3,745,701	-	-	-	_	-	-	-	15,334,416
Finger Lakes	5,835,191	-	30,101	4,428	325,839	10,373	14,135	-	-	6,220,067
Batavia	754,702	235,762	-	335,802	260,700	86,009	47,002	56,932	230,319	2,007,228
Buffalo	1,855,324	254,836	362,433	-	139,456	146,382	68,935	68,924	273,095	3,169,385
Monticello	2,046,257	118,051	12,167	13,935	-	86,144	48,719	56,524	542,687	2,924,484
Saratoga	10,381,706	683,714	53,834	34,887	219,832	-	81,845	218,110	891,755	12,565,683
Tioga	933,534	230,687	10,234	14,373	117,964	65,688	-	71,888	94,559	1,538,927
Vernon	1,687,294	341,951	55,010	37,338	385,568	436,627	114,437	-	446,231	3,504,456
Yonkers	18,249,049	528,911	37,197	72,964	639,705	337,238	68,768	99,174	-	20,033,006
										-
TOTAL TO NYS TRACKS	53,331,772	6,139,613	<u>560,976</u>	513,727	2,089,064	1,168,461	443,841	<u>571,552</u>	2,478,646	67,297,652
EXPORTED TO NYS OTB's *										
Capital	70,080,281	7,750,784	112,172	189,263	3,658,919	3,768,359	259,278	871,761	3,783,800	90,474,617
Catskill	31,658,490	3,873,523	86,210	190,921	5,778,254	801,742	191,502	103,729	5,744,639	48,429,010
Nassau	102,439,729	5,775,504	64,019	159,980	4,884,584	711,528	246,159	-	7,123,381	121,404,884
New York City	295,568,202	19,177,377	229,005	598,982	16,981,669	1,568,241	723,255	484,461	33,963,847	369,295,039
Suffolk	64,102,057	4,009,120	49,310	111,042	3,137,859	662,455	195,021	-	5,689,509	77,956,373
Western	29,884,584	11,355,807	2,048,420	2,845,551	4,107,019	1,470,584	383,229	801,577	3,596,764	56,493,535
TOTAL TO NYS OTB'S	<u> </u>	51,942,115	2,589,136	4,095,739	38,548,304	<u>8,982,909</u>	<u>1,998,444</u>	2,261,528	<u>59,901,940</u>	764,053,458
EXPORTED OUT OF STATE	<u>1,597,763,018</u>	<u>78,899,673</u>	359,112	<u>1,909,160</u>	77,716,241	9,419,077	2,907,056	<u>2,167,528</u>	<u>99,055,938</u>	<u>1,870,196,803</u>
TOTAL HANDLE ON NYS RACING	\$ <u>2,543,810,529</u> \$	<u>148,719,700</u> \$	<u>5,607,789</u> S	§ <u>9,131,844</u> S	\$ <u>123,723,452</u> \$	<u>27,292,178</u> \$	7,549,417	\$ <u>8,594,823</u> \$	<u>180,131,009</u> \$	<u>3,054,560,741</u>

2007 TOTAL BETTING ON NEW YORK RACES ON-TRACK BETTING ON LIVE AND SIMULCAST IMPORT OF ALL RACES

		2007				2006					
	Simulcast Imports	Live Racing	Live Racing On-Track Betting		\$	Simulcast Imports Live Racing			On-Track Betting		
RECEIVING TRACK:											
THOROUGHBRED:											
Aqueduct	\$ 61,877,256	\$ 72,965,575	\$	134,842,831	\$	71,911,286	\$	80,780,116	\$	152,691,402	
Belmont	58,690,443	102,998,780		161,689,223		46,489,125		108,393,724		154,882,849	
Saratoga	9,871,379	123,018,041		132,889,420		9,159,044		101,242,104		110,401,148	
NYRA	130,439,078	298,982,396		<u>429,421,474</u>		127,559,455		<u>290,415,944</u>		417,975,399	
Finger Lakes	14,822,850	11,738,299		26,561,149		16,260,269		11,789,232		28,049,501	
THOROUGHBRED TRACKS	145,261,928	310,720,695		455,982,623		<u>143,819,724</u>		<u>302,205,176</u>		<u>446,024,900</u>	
HARNESS:											
Batavia	5,064,266	2,098,565		7,162,831		5,706,503		2,001,660		7,708,163	
Buffalo	9,688,498	2,613,218		12,301,716		9,186,821		3,075,693		12,262,514	
Monticello	7,625,472	5,369,843		12,995,315		8,144,817		8,214,936		16,359,753	
Saratoga	32,188,710	7,721,731		39,910,441		31,799,670		8,831,610		40,631,280	
Tioga	4,524,493	2,200,076		6,724,569		2,352,243		2,374,822		4,727,065	
Vernon	10,346,419	3,594,215		13,940,634		2,917,367		1,684,169		4,601,536	
Yonkers	54,581,235	18,694,485		73,275,720		5,666,709		1,647,699		7,314,408	
HARNESS TRACKS	124,019,093	42,292,133		<u> 166,311,226</u>		<u>65,774,130</u>		27,830,589		<u>93,604,719</u>	
ALL TRACKS	<u>\$ 269,281,021</u>	<u>\$ 353,012,828</u>	<u></u>	622,293,84 <u>9</u>	<u>\$</u>	<u>209,593,854</u>	<u>\$</u>	330,035,765	<u>\$</u>	<u>539,629,619</u>	

	<u>2007</u>							
SUMMARY OF ON-TRACK BETTING	Betting at NYS Thoroughbred Tracks	Percent of Total Thoroughbred	Betting at NYS Harness Tracks	Percent of Total Harness	Total	Percent of Total		
LIVE RACING: NYRA Finger Lakes NYS Harness Tracks All Live Racing at NYS Tracks	\$ 298,982,396 11,738,299 - 310,720,695	65.6% 2.6% <u>0.0%</u> 68.2%	\$ <u>-</u> <u>42,292,133</u> <u>42,292,133</u>	0.0% \$ 0.0% 25.4% 25.4%	298,982,396 11,738,299 42,292,133 353,012,828	48.0% 1.9% <u>6.8%</u> 56.7%		
IN-STATE SIMULCASTING BETWEEN NYS TRACKS: NYRA Finger Lakes NYS Harness Tracks All Simulcasts from NYS Tracks	17,423,906 3,745,701 <u>384,876</u> 21,554,483	3.8% 0.8% <u>0.1%</u> <u>4.7%</u>	35,907,866 2,393,912 <u>7,441,391</u> <u>45,743,169</u>	21.6% 1.4% <u>4.5%</u> 27.5%	53,331,772 6,139,613 7,826,267 67,297,652	8.6% 1.0% <u>1.3%</u> <u>10.9%</u>		
WAGERING ON NYS RACING AT NYS TRACKS WAGERING ON OUT OF STATE RACES AT NYS TRACKS: Thoroughbred Races Harness Races	<u>332,275,178</u> 123,707,445	72.9% 27.1% 0.0%	88,035,302 51,721,859 26,554,065	52.9% 31.1% 16.0%	<u>420,310,480</u> 175,429,304 <u>26,554,065</u>	<u>67.6%</u> 28.2% <u>4.2%</u>		
All Simulcasts from Out-of-State Tracks TOTAL BETTING AT NYS TRACKS FROM ALL SOURCES	<u>123,707,445</u> <u>\$ 455,982,623</u>	<u>27.1%</u> <u>100.0%</u>	<u>78,275,924</u> <u>\$ 166,311,226</u>	<u>47.1%</u> <u>100.0%</u> \$	201,983,369 622,293,849	<u>32.4%</u> <u>100.0%</u>		

2007 DISTRIBUTION OF ON-TRACK BETTING

		NYRA	Finger Lakes	Batavia	Buffalo	Monticello	Saratoga	Tioga	Vernon	Yonkers	All NYS Tracks
Regular Multiple Exotic Super Exotic	\$	160,437,451 \$ 149,573,957 112,245,462 7,164,604	7,279,237 \$ 9,667,290 9,614,622	1,625,351 \$ 2,451,771 3,085,709	3,485,041 5,522,667 -	5,270,278 4,267,051 <u>661,321</u>	\$ 12,956,402 \$ 14,446,489 10,494,719 2,012,831	2,491,135 \$ 2,159,777 2,073,657	4,311,296 5 4,585,742 5,043,596	 19,577,518 25,841,655 25,565,431 2,291,116 	\$ 214,769,063 217,482,000 177,912,914 12,129,872
Total Handle	\$	429,421,474 \$	<u>26,561,149</u>	<u>7,162,831</u> <u></u>	12,301,716	<u>\$ 12,995,315</u>	<u>\$ 39,910,441 \$</u>	6,724,569 \$	13,940,634 \$	5 73,275,720	<u>\$ 622,293,849</u>
Breakage	\$	80,929,829 \$ 1,976,308	5,497,385 \$ <u>112,060</u>	1,711,232 \$ 26,591	47,887	44,118	186,309	1,316,507 \$ <u>32,695</u>	57,523	294,789	2,778,280
Total Takeout and Breakage	5	<u>82,906,137</u> <u>\$</u>	<u>5,609,445 </u> \$							<u>7,941,334</u>	
State Tax on Handle State Regulatory Fee State Tax on Breakage	\$	5,952,774 \$ 2,147,095 600,602	323,178 \$ 132,806 49,515	87,510 \$ 35,814 10,524	144,919 ± 61,517 19,861	\$ 125,146 65,888 18,220	\$ 438,372 \$ 199,552 73,763	77,311 \$ 33,623 14,083	171,318 \$ 69,703 24,315	5 777,296 366,379 120,597	\$ 8,097,824 3,112,377 931,480
C C	\$	8,700,471 \$	505,499 \$	133,848 \$							
Racetrack Commission Racetrack Breakage	\$	69,823,963 \$ <u>1,375,706</u>	4,901,191 \$ <u>62,545</u>	1,528,424 \$ <u>16,067</u>	2,284,051 28,026	\$ 2,519,144 26,898	\$ 7,062,905 \$ <u>112,546</u>	1,142,785 \$ <u>18,612</u>	2,430,799 5 33,208	5,977,043 <u>174,192</u>	\$ 97,670,305 <u>1,846,800</u>
Total to Racetrack Horse Breeders Fund Share	<u>\$</u> \$	<u>71,199,669</u> <u>\$</u> 3,005,997 \$	<u>4,963,736</u> <u>\$</u> 140.210 \$	<u>1,544,491</u> <u>\$</u> 59,484 \$				<u>1,161,397 \$</u> 62.788 \$		<u>6,151,235</u>	
Racetrack Payouts											
Paid to NYRA and Finger Lakes Gross Purses Paid	\$ \$ \$ \$	3,647,343 \$ - 117,814,278 \$ 626,137 \$	620,890 \$ - \$ 17,572,000 \$ 11,769 \$	174,430 \$ 42,266 \$ 3,922,500 \$ 639 \$	129,278 5,539,815	\$ 78,330 \$ 12,022,500	\$ 514,547 \$ \$ 14,478,609 \$	70,168 \$ 7,231,629 \$	109,900 \$ 5,503,775 \$	5 735,352 5 45,602,765	\$ 1,679,841 \$ 229,687,871
Uncashed Tickets	Դ Տ Տ	626,137 \$ 1,691,005 \$ 329,708 \$	11,769 \$ 126,426 \$ 1,791 \$	639 \$ 14,191 \$ - \$	59,419	\$ 87,727		1,310 \$ 41,808 \$ - \$	52,213	340,852	\$ 2,619,222
		, - * +	,	-			• •	+		,	

NEW YORK STATE REGIONAL OFF-TRACK BETTING CORPATIONS TOTAL HANDLE BY TRACK AND REGION

	2007										
	<u>Capital</u>	<u>Catskill</u>	Nassau	<u>New York City</u>	Suffolk	Western	All Regions				
<u>New York State Thoroughbred:</u>											
NYRA:											
Aqueduct	\$ 23,711,781	\$ 12,907,157	\$ 43,870,800	\$ 120,817,941	\$ 26,990,333	\$ 12,584,289	\$ 240,882,301				
Belmont	24,989,499	12,601,934	39,476,695	119,991,456	25,656,615	11,628,621	234,344,820				
Saratoga	21,379,001	6,149,399	19,092,234	54,758,805	11,455,109	5,671,674	118,506,222				
Total NYRA	70,080,281	31,658,490	102,439,729	295,568,202	64,102,057	29,884,584	593,733,343				
Finger Lakes	7,750,784	3,873,523	5,775,504	19,177,377	4,009,120	11,355,807	51,942,115				
Handle on NYS Thoroughbred Tracks	77,831,065	35,532,013	108,215,233	314,745,579	68,111,177	41,240,391	645,675,458				
New York State Harness:											
Batavia	112,172	86,210	64,019	229,005	49,310	2,048,420	2,589,136				
Buffalo	189,263	190,921	159,980	598,982	111,042	2,845,551	4,095,739				
Monticello	3,658,919	5,778,254	4,884,584	16,981,669	3,137,859	4,107,019	38,548,304				
Saratoga	3,768,359	801,742	711,528	1,568,241	662,455	1,470,584	8,982,909				
Tioga	259,278	191,502	246,159	723,255	195,021	383,229	1,998,444				
Vernon	871,761	103,729	-	484,461	-	801,577	2,261,528				
Yonkers	3,783,800	5,744,639	7,123,381	33,963,847	5,689,509	3,596,764	59,901,940				
Handle on NYS Harness Tracks	12,643,552	12,896,997	<u> </u>	<u> </u>	9,845,196	15,253,144	118,378,000				
Handle on All New York State Tracks	90,474,617	48,429,010	<u> 121,404,884</u>	362,295,039	77,956,373	<u> </u>	764,053,458				
Out-of-State Thoroughbred	90,822,568	62,105,962	141,907,840	559,498,838	88,452,981	57,229,332	1,000,017,521				
Out-of-State Harness	16,133,482	17,981,252	25,650,935	88,293,413	18,640,602	22,902,670	189,602,354				
Handle on Out-of-State Tracks	106,956,050	80,087,214	167,558,775	<u> </u>	107,093,583	80,132,002	1,189,619,875				
Special Event Races:											
Breeders Cup*	1,609,829	736,333	1,263,808	4,540,300	728,527	722,749	9,601,546				
Kentucky Derby	1,812,524	1,671,656	2,068,635	5,536,453	1,541,250	1,353,068	13,983,586				
Preakness Stakes	986,502	883,621	1,227,395	3,033,861	838,988	733,688	7,704,055				
Handle on Special Event Races	4,408,855	3,291,610	4,559,838	13,110,614	3,108,765	2,809,505	31,289,187				
Total NYS OTB Handle on All Tracks	\$ 201,839,522	<u>\$ 131,807,834</u>	<u>\$ 293,523,497</u>	<u>\$ 1,030,197,904</u>	<u>\$ 188,158,721</u>	<u>\$ 139,435,042</u>	<u>\$ 1,984,962,520</u>				

NEW YORK STATE REGIONAL OFF-TRACK BETTING CORPATIONS SUMMARY OF DIRECT & REGIONAL PAYMENTS TO TRACKS

	<u>Capital</u>	<u>Catskill</u>	Nassau	<u>New York City</u>	Suffolk	Western	TOTAL
New York State Thoroughbred:							
NYRA:	* 1 25 0 1 00	* 1 2 1 2 1 5	* • • • • • • • • • • • •	¢ 11 0 50 001	* • • • • • • • • • • • • • • • • • • •	* (35 5 1)	* • • • • • • • • • • • • • • • • • • •
Aqueduct	\$ 1,378,480	\$ 1,243,717	\$ 3,457,846	\$ 11,972,094	\$ 2,055,238	\$ 625,740	\$ 20,733,115
Belmont	1,283,338	818,617	3,072,011	10,655,146	1,948.157	607,041	18,384,310
Saratoga	965,266	399,318	1,418,171	4,598,854	869,973	327,420	8,579,002
Total NYRA Direct	3,627,084	2,461,652	7,948,028	27,226,094	4,873,368	1,560,201	47,696,427
NYRA Regional	4,074,407	2,905,759	6,343,909	25,491,314	4,037,510	2,607,002	45,549,901
Finger Lakes Direct	388,965	153,795	230,607	923,822	170,148	1,035,326	2,902,663
Finger Lakes Regional	834,482	568,485	1,274,480	5,076,799	787,821	890,126	9,432,193
Total New York State Thoroughbred	8,924,938	6,089,691	<u>15,797,024</u>	58,718,029	<u>9,868,847</u>	6,092,655	105,491,184
<u>New York State Harness:</u>							
Batavia Direct	2,697	1,504	1,075	3,888	850	141,234	151,248
Batavia Regional	-	-	-	-	-	779,792	779,792
Buffalo Direct	4,556	3,280	2,704	10,152	1,892	151,310	173,894
Buffalo Regional	-	-	-	-	-	1,203,597	1,203,597
Monticello Direct	94,098	332,765	269,856	922,355	176,144	103,943	1,899,161
Monticello Regional	-	529,137	666,660	3,967,284	486,523	-	5,649,604
Saratoga Direct	353,513	14,213	4,879	10,935	6,871	25,576	415,987
Saratoga Regional	2,952,472	-	- 12 0EC	-	-	- 0.001	2,952,472
Tioga Direct Tioga Regional	6,615	10,623	13,256	38,822	10,707	8,231	88,254 216,874
Vernon Direct	37,384	17,422 1,796	30,339	154,592 8,196	14,521	27,642	75,018
Vernon Regional	736,679	6,952	_	0,190	_	279,679	1,023,310
Yonkers Direct	90,647	347,720	478,607	2,537,966	320,817	94,800	3,870,557
Yonkers Regional	50,047	930,472	1,368,100	6,415,918	1,013,699	94,000	9,728,189
Tonkers Regional		J30,472	1,500,100	0,410,910	1,013,077	_	5,720,105
Total New York State Harness	4,278,661	<u>2,195,884</u>	2,835,476	14,070,108	2,032,024	2,815,804	28,227,957
Total Payments to New York State Tracks	13,203,599	8,285,575	18,632,500	72,788,137	<u> 11,900,871</u>	<u> </u>	<u>133,719,141</u>
Out-of-State Thoroughbred	2,028,000	1,323,105	3,067,044	11,857,867	1,905,186	1,252,906	21,434,108
Out-of-State Harness	335,925	368,167	498,784	1,816,128	377,741	457,337	3,854,086
		,		_,,			-,
Total Payments to Out-of-State Tracks	2,363,929	1,691,272	3,565,828	<u>13,673,995</u>	2,282,927	1,710,243	25,288,194
Special Events:							
Breeder's Cup	103,915	47,617	81,219	295,024	47,033	47,494	622,302
Kentucky Derby	116,109	105,549	115,917	357,096	96,116	86,987	877,774
Preakness Stakes	65,190	58,050	66,811	204,000	16,691	48,699	459,441
Total Special Events	285,214	211,216	263,947	856,120	159,840	183,180	1,959,517
Total Payments to All Tracks	<u>\$15,852,742</u>	<u>\$10,188,063</u>	<u>\$ 22,462,275</u>	<u>\$ 87,318,252</u>	<u>\$14,343,638</u>	<u>\$ 10,801,882</u>	<u>\$ 160,966,852</u>

NEW YORK STATE REGIONAL OFF-TRACK BETTING CORPORATIONS HANDLE AND DISTRIBUTION OF REVENUES

	<u>Capital</u>	<u>Catskill</u>	<u>Nassau</u>	<u>New York City</u>	<u>Suffolk</u>	Western	All Regions
Net Handle on: In State Thoroughbred Tracks Out of State Thoroughbred Tracks In State Harness Tracks Out of State Harness Tracks Total Net Handle	<pre>\$ 77,831,065 95,231,423 12,643,552 16,133,482 201,839,522</pre>	\$ 35,532,013 \$ 65,397,572 12,896,997 17,981,252 131,807,834	 108,215,233 146,467,678 13,189,651 25,650,935 293,523,497 	572,609,452 54,549,460 88,293,413	68,111,177 91,561,746 9,845,196 18,640,602 188,158,721	 41,240,391 60,038,837 15,253,144 22,902,670 139,435,042 	\$ 645,675,458 1,031,306,708 118,378,000 189,602,354 1,984,962,520
Less: Returned to Bettors	153,383,708	98,823,334	224,857,899	9 785,313,845	143,850,589	103,631,039	1,509,860,414
Surcharge	7,248,883	5,131,305	8,609,467		5,441,814	6,050,691	64,942,218
OTB Take Out and Breakage	41,206,931	27,853,195	60,056,131	212,424,001	38,866,318	29,753,312	410,159,888
Less Payments to: NY State (Pari-Mutuel Tax & Breakage) NY State Regulatory Fee NY State (Uncashed Tickets) Breeders' Fund - Thoroughbred Breeders' Fund - Harness In State Thoroughbred Tracks Out of State Thoroughbred Tracks In State Harness Tracks Out of State Harness Tracks City of Albany City of Niagara Falls	1,495,973 1,009,198 814,640 1,052,926 454,493 8,924,938 2,313,214 4,278,661 335,929 304,435	951,283 659,039 468,531 682,029 392,658 6,089,691 1,534,321 2,195,884 368,167	1,902,405 1,467,617 850,287 1,734,146 654,474 15,797,024 3,330,991 2,835,476 498,784	5,150,990 3,485,619 5,506,834 2,353,976 58,718,029 12,713,987 14,070,108	1,457,619 940,794 585,550 975,617 456,005 9,868,847 2,065,026 2,032,024 377,741	1,251,172 697,175 650,000 615,789 459,875 6,092,655 1,436,086 2,815,804 457,337 - 42,566	$\begin{array}{c} 14,121,945\\ 9,924,813\\ 6,854,627\\ 10,567,341\\ 4,771,481\\ 105,491,184\\ 23,393,625\\ 28,227,957\\ 3,854,086\\ 304,435\\ 42,566\end{array}$
Total Payments	20,984,407	13,341,603	29,071,204	110,879,164	18,759,223	14,518,459	207,554,060
Net Racing Revenue	20,222,524	14,511,592	30,984,927	101,544,837	20,107,095	15,234,853	202,605,828
Other Revenue: Admission Income Lottery Income Concession Income Derived from Section 532 Interest Income Other Income Uncashed Tickets	62,017 416,869 237,323 1,783,913 125,919 115,904 814,640	93,320 210,619 28,825 1,448,250 222,437 281,541 468,531	142,455 53,995 112,423 2,232,040 472,819 399,518 850,287	44,167 9,578,056 1,502,591 762,901	96,940 125,792 53,629 1,404,818 153,796 709,740 585,550	2,185 391,092 23,130 1,643,369 60,164 1,733,181 650,000	499,497 18,090,446 2,537,726 4,002,785
Total Operating Revenue	23,779,109	17,265,115	35,248,464	117,292,591	23,237,360	19,737,974	236,560,613
Operating Expenses: Branch Expenses Corporate Expenses	14,709,522 7,481,298	9,970,853 2,692,283	19,245,668 11,426,668	, ,	14,564,647 9,110,263	14,869,309 4,711,511	165,735,700 94,206,393
Total Operating Expenses - Including Depreciation	22,190,820	12,663,136	30,672,336	151,160,071	23,674,910	19,580,820	259,942,093
Section 516 Net Revenues from Operations	1,588,289	4,601,979	4,576,128	(33,867,480)	(437,550)	157,154	(23,381,480)

Continued on next page...


....Continued.

	<u>Capital</u>	<u>Catskill</u>	Nassau	<u>New York City</u>	<u>Suffolk</u>	Western	All Regions
Section 516 Net Revenues from Operations	1,588,289	4,601,979	4,576,128	(33,867,480)	(437,550)	157,154	(23,381,480)
Less: Section 509-a Contributions to Capital Acquisition Fund	(309,600)	1,873,021	-	-	(39,851)	-	1,523,570
Section 516 Net Revenue for Distribution (Loss)	1,278,689	6,475,000	4,576,128	(33,867,480)	(477,401)	157,154	(21,857,910)
Surcharge: Section 532 Revenues to Participating Localities	3,237,997	2,354,926	4,202,579	16,448,602	2,373,980	2,627,105	31,245,189
Section 532 Revenues to Other Localities	1,333,080	683,745	1,126,278	2,614,391	969,163	971,766	7,698,423
Total Surcharge to all Localities	4,571,077	3,038,671	5,328,857	19,062,993	3,343,143	3,598,871	38,943,612
Capital Acquisition Funds: Section 509-a Contribution from Net Revenues Supplemental 1% Section 532 Other Fund Revenues net of Expenses	309,600 893,893 (1,328,145)	(1,873,021) 644,384 655,998	- 1,048,570 (956,685)	3,819,009 -	39,851 693,853 (480,986)	- 808,451 (1,035,280)	(1,523,570) 7,908,160 (3,145,098)
Total Capital Acquisition Funds	(124,652)	(572,639)	91,885	3,819,009	252,718	(226,829)	3,239,492
TOTAL 516 NET REVENUE (LOSS), SURCHARGE AND CAPITAL ACQUISITIONS FUNDS	<u>\$ 5,725,114</u>	<u>\$ 8,941,032 </u> \$	9,996,870	\$ (10,985,478) \$	<u>3,118,460</u> <u>\$</u>	<u>3,529,196</u> \$	<u>20,325,194</u>

* Reference to "Section" above is related to sections within the New York State Racing, Pari-Mutuel Wagering and Breeding Law.

* Participating Localities are local governments within the Off-Track Betting Region that have elected to participate under Section 502 of the Racing, Pari-Mutuel Wagering and Breeding Law.

* Other Localities are local governments which have racetracks located within their borders and receive a portion of the surcharge.





New York State Racing and Wagering Board 1 Broadway Center, Suite 600, Schenectady, NY 12305-2553 Phone: (518)395-5400 Fax (518)347-1250 <u>http://www.racing.state.ny.us</u>



Editor:

Dan Toomey

Other Contributors:

Nicole Robilotto

Patrick Wade

Robert Feuerstein

Bruce Samboy

Joseph Lynch